

Xerox VersaLink C7020/C7025/C7030 Color Multifunction Printer Diskless models Security Target

Version 1.1.1

This document is a translation of the evaluated and certified security target written in Japanese.

- Table of Contents -

1. ST IN	NTRODUCTION 1
1.2. T 1.3. T 1.3.1. 1.3.2. 1.3.3.	T Reference1OE Reference1OE Overview2TOE Type and Major Security Features2Environment Assumptions4Required Non-TOE Hardware and Software5OE Description7User Assumptions7Logical Scope and Boundary7Physical Scope and Boundary14Guidance15
2. CON	FORMANCE CLAIMS16
	IC Conformance Claims16P Claims, Package Claims16PP Claims16Package Claims16Conformance Rationale16
3. SECU	JRITY PROBLEM DEFINITION
3.1.1. 3.1.2. 3.2. 0	hreats
4. SECL	JRITY OBJECTIVES21
4.2. S	ecurity Objectives for the TOE
5. EXTE	NDED COMPONENTS DEFINITION
5.1. E	xtended Components

6. SECU	RITY REQUIREMENTS	27
6.1. Se	ecurity Functional Requirements	
6.1.1.	Class FAU: Security audit	
6.1.2.	Class FCS: Cryptographic support	
6.1.3.	Class FDP: User data protection	
6.1.4.	Class FIA: Identification and authentication	
6.1.5.	Class FMT: Security management	
6.1.6.	Class FPT: Protection of the TSF	52
6.1.7.	Class FTP: Trusted path/channels	53
6.2. Se	ecurity Assurance Requirements	54
6.3. Se	ecurity Requirement Rationale	55
6.3.1.	Security Functional Requirements Rationale	55
6.3.2.	Dependencies of Security Functional Requirements	60
6.3.3.	Security Assurance Requirements Rationale	62
7. TOE 9	SUMMARY SPECIFICATION	63
7.1. Se	ecurity Functions	63
7.1. Se 7.1.1.	ecurity Functions Flash Memory Data Encryption (TSF_CIPHER)	
	-	64
7.1.1.	Flash Memory Data Encryption (TSF_CIPHER)	64 64
7.1.1. 7.1.2.	Flash Memory Data Encryption (TSF_CIPHER) User Authentication (TSF_USER_AUTH)	64 64 68
7.1.1. 7.1.2. 7.1.3.	Flash Memory Data Encryption (TSF_CIPHER) User Authentication (TSF_USER_AUTH) System Administrator's Security Management (TSF_FMT)	
7.1.1. 7.1.2. 7.1.3. 7.1.4.	Flash Memory Data Encryption (TSF_CIPHER)User Authentication (TSF_USER_AUTH)System Administrator's Security Management (TSF_FMT)Customer Engineer Operation Restriction (TSF_CE_LIMIT)	
7.1.1. 7.1.2. 7.1.3. 7.1.4. 7.1.5.	Flash Memory Data Encryption (TSF_CIPHER)User Authentication (TSF_USER_AUTH)System Administrator's Security Management (TSF_FMT)Customer Engineer Operation Restriction (TSF_CE_LIMIT)Security Audit Log (TSF_FAU)	
7.1.1. 7.1.2. 7.1.3. 7.1.4. 7.1.5. 7.1.6.	Flash Memory Data Encryption (TSF_CIPHER)User Authentication (TSF_USER_AUTH)System Administrator's Security Management (TSF_FMT)Customer Engineer Operation Restriction (TSF_CE_LIMIT)Security Audit Log (TSF_FAU)Internal Network Data Protection (TSF_NET_PROT)	
 7.1.1. 7.1.2. 7.1.3. 7.1.4. 7.1.5. 7.1.6. 7.1.7. 7.1.8. 	Flash Memory Data Encryption (TSF_CIPHER)User Authentication (TSF_USER_AUTH)System Administrator's Security Management (TSF_FMT)Customer Engineer Operation Restriction (TSF_CE_LIMIT)Security Audit Log (TSF_FAU)Internal Network Data Protection (TSF_NET_PROT)Fax Flow Security (TSF_FAX_FLOW)	
7.1.1. 7.1.2. 7.1.3. 7.1.4. 7.1.5. 7.1.6. 7.1.7. 7.1.8. 8. ACRC	Flash Memory Data Encryption (TSF_CIPHER) User Authentication (TSF_USER_AUTH) System Administrator's Security Management (TSF_FMT) Customer Engineer Operation Restriction (TSF_CE_LIMIT) Security Audit Log (TSF_FAU) Internal Network Data Protection (TSF_NET_PROT) Fax Flow Security (TSF_FAX_FLOW) Self Test (TSF_S_TEST)	
7.1.1. 7.1.2. 7.1.3. 7.1.4. 7.1.5. 7.1.6. 7.1.7. 7.1.8. 8. ACRC 8.1. Ac	Flash Memory Data Encryption (TSF_CIPHER)User Authentication (TSF_USER_AUTH)System Administrator's Security Management (TSF_FMT)Customer Engineer Operation Restriction (TSF_CE_LIMIT)Security Audit Log (TSF_FAU)Internal Network Data Protection (TSF_NET_PROT)Fax Flow Security (TSF_FAX_FLOW)Self Test (TSF_S_TEST)	

- List of Figures and Tables –

Figure 1: General Operational Environment	5
Figure 2: MFD Units and TOE Logical Scope	8
Figure 3: Authentication Flow for Store Print and Faxbox	10
Figure 4: MFD Units and TOE Physical Scope	14
Figure 5: Assets under and not under Protection	18
Table 1: Function Types and Functions Provided by the TOE	2
Table 2: User Role Assumptions	7
Table 3: TOE Basic Functions	8
Table 4: Categories of TOE Setting Data	18
Table 5: Threats Addressed by the TOE	19
Table 6: Organizational Security Policy	20
Table 7: Assumptions	20
Table 8: Security Objectives for the TOE	21
Table 9: Security Objectives for the Environment	22
Table 10: Assumptions / Threats / Organizational Security Policies and the Corresponding Security	
Objectives	23
Table 11: Security Objectives Rationale for Security Problem	23
Table 12: Auditable Events of TOE and Individually Defined Auditable Events	32
Table 13: Operations between Subjects and Objects Covered by MFD Access Control SFP	38
Table 14: Rules for Access Control	39
Table 15: Rules for Explicit Access Authorization	40
Table 16: Subjects, Information, and Operations that cause the information to flow	40
Table 17: List of Security Functions	46
Table 18: Security Attributes and Authorized Roles	47
Table 19 Initialization property Initialization property	
Table 20: Operation of TSF Data	48
Table 21: Security Management Functions Provided by TSF	49
Table 22: Security Assurance Requirements	54
Table 23: Security Functional Requirements and the Corresponding Security Objectives	55
Table 24: Security Objectives to SFR Rationale	56
Table 25: Dependencies of Functional Security Requirements	60
Table 26: Security Functional Requirements and the Corresponding TOE Security Functions	
Table 27: Management of security attributes	
Table 28: Access Control	67
Table 29: Details of Security Audit Log Data	70

1. ST INTRODUCTION

This chapter describes Security Target (ST) Reference, TOE Reference, TOE Overview, and TOE Description.

1.1. ST Reference

This section provides information needed to identify this ST.

ST Title:	Xerox VersaLink C7020/C7025/C7030 Color Multifunction Printer
	Diskless models Security Target
ST Version:	V 1.1.1
Publication Date:	March 20, 2018
Author:	Fuji Xerox Co., Ltd.

1.2. TOE Reference

This section provides information needed to identify this TOE. The TOE is VersaLink C7020, VersaLink C7025, and VersaLink C7030. The TOE is identified by the following TOE name and ROM version.

TOE	Xerox VersaLink C7020/C7025/C7030 Color Multifunction Printer	
Identification:	Diskless models	
Varcian	Controller ROM	Ver.1.11.33
Version:	FAX ROM	Ver. 2.0.8
Manufacturer:	Fuji Xerox Co., Ltd.	

NOTE: "Xerox VersaLink C7020/C7025/C7030 Color Multifunction Printer Diskless models" refers to a configuration not equipped with a hard disk and in which the following option kit is additionally installed:

• Fax Kit: EC103351 (3Line)

The followings are the target products.

Xerox VersaLink C7020 :	
-------------------------	--

Controller ROM	Ver.	1.11.33
FAX ROM	Ver.	2.0.8
Xerox VersaLink C7025 :		
Controller ROM	Ver.	1.11.33
FAX ROM	Ver.	2.0.8

Xerox VersaLink C7030 :		
Controller ROM	Ver.	1.11.33
FAX ROM	Ver.	2.0.8

1.3. TOE Overview

1.3.1. TOE Type and Major Security Features

1.3.1.1. TOE Type

This TOE, categorized as an IT product, is the VersaLink C7020/C7025/C7030 (hereinafter referred to as "MFD") which has the copy, print, network scan, and fax functions.

The TOE is the product which controls the whole MFD and protects the data that are transmitted over the encryption communication protocols.

These protocols protect the security of the TOE setting data, the security audit log data and the document data on the internal network between the TOE and the remote.

The TOE also prevents the document data and the used document data in the SD memory from being disclosed by unauthorized person.

1.3.1.2. Function Types

Table 1 shows the function types and functions provided by the TOE.

Function types	Functions provided by the TOE
	- Control Panel
	- Сору
	- Print
Basic Function	- Network Scan
	- Fax
	- Embedded Web Server
	- Flash Memory Data Encryption
	- User Authentication
	- Administrator's Security Management
Socurity Eupetion	- Customer Engineer Operation Restriction
Security Function	- Security Audit Log
	- Internal Network Data Protection
	- Fax Flow Security
	- Self Test

Table 1: Function Types and Functions provided by the TOE

• As the TOE uses the fax function, when a model to be used as the TOE does not have the said function, the Fax Kit shall be purchased and installed.

- To use print functions, the printer driver shall be installed to the external client for general user and that for system administrator.
- There are two types of user authentication, local authentication and remote authentication, and the TOE behaves with either one of the authentication types depending on the setting.

In this ST, the difference of the TOE behavior is described if the TOE behaves differently depending on the type of authentication being used. Unless specified, the behavior of the TOE is the same for both authentication types.

There are two types of remote authentication: LDAP authentication and Kerberos authentication.

Note)

• Since the TOE's functions to print from USB and store to USB are set to disabled, they are not included in the target of evaluation. Therefore, the [Store to USB] and [Media Print] buttons do not appear on the control panel.

1.3.1.3. Usage and Major Security Features of TOE

The TOE is mainly used to perform the following functions:

- Copy function and Control Panel function are to read the original data from IIT and print them out from IOT according to the general user's instruction from the control panel. When more than one copy of an original data is ordered, the data read from IIT are first stored into the MFD SD memory. Then, the stored data are read out from the SD memory for the required number of times so that the required number of copies can be made.
- Print function is to decompose and print out the print data transmitted by a general user client.
- Embedded Web Server enables a system administrator to refer to and rewrite TOE setting data via Web browser.
- Network Scan function and Control Panel function are to read the original data from IIT and transmit the document data to FTP server, or Mail server, according to the information set in the MFD. This function is operated according to the general user's instruction from the control panel.
- Fax function and Control Panel function are to send and receive fax data. According to the general user's instruction from the control panel to send a fax, the original data are read from IIT and then sent to the destination via public telephone line. The document data are received from the sender's machine via public telephone line and then printed out from the recipient's IOT or stored in the Faxbox.

The TOE provides the following security features:

- (1) Flash Memory Data Encryption
 - The document data and the security audit log data are encrypted before being stored into the SD memory when using any function of copy, print, fax, etc. or configuring various

security function settings.

(2) User Authentication

Access to the TOE functions is restricted to the authorized user and this function identifies and authenticates users. This function identifies and authenticates a user using his/her ID and password entered from the control panel or Embedded Web Server of a general user client, and enables access control over use of the TOE.

When a print job is received from a user client, the TOE identifies a registered user ID and stores the print job, without authenticating the user.

- (3) System Administrator's Security Management This function allows only the system administrator identified and authorized from the control panel or system administrator client to refer to and change the TOE security function settings.
- (4) Customer Engineer Operation Restriction
 A system administrator can prohibit CE from referring to and changing the TOE security function settings.
- (5) Security Audit Log The important events of TOE such as device failure, configuration change, and user operation are traced and recorded based on when and who used what function.
- (6) Internal Network Data Protection This function protects the communication data on the internal network such as document data, security audit log data, and TOE setting data. (The following general encryption communication- protocols are supported: TLS, IPSec, and S/MIME.)
- (7) Fax Flow Security

This function prevents unauthorized access to the TOE or the internal network from public telephone line via Fax board that is connected with a controller board by an exclusive USB interface.

(8) Self TestThis function verifies the integrity of TSF executable code and TSF data.

1.3.2. Environment Assumptions

This TOE is assumed to be used as an IT product at general office and to be connected to public telephone line, user clients, and the internal network protected from threats on the external network by firewall etc.

Figure 1 shows the general environment for TOE operation.

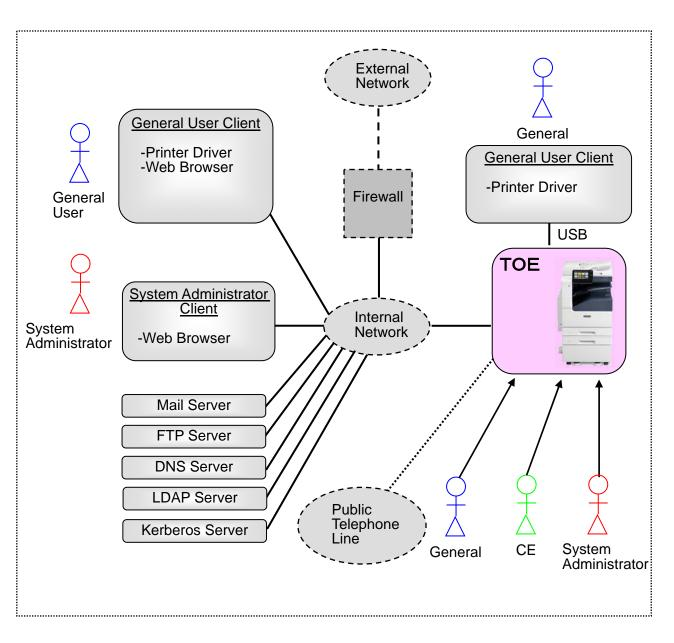


Figure 1: General Operational Environment

1.3.3. Required Non-TOE Hardware and Software

In the operational environment shown in Figure 1, the TOE (MFD) and the following non-TOE hardware/software exist.

(1) General user client:

The hardware is a general-purpose PC. When a client is connected to the MFD via the internal network and when the printer driver is installed to the client, the general user can request the MFD to print.

When the client is connected to the MFD directly via USB and printer is installed to the client, the user can request the MFD to print the document data.

(2) System administrator client:

The hardware is a general-purpose PC. A system administrator can refer to and change TOE setting data via Web browser.

(3) Mail server:

The hardware/OS is a general-purpose PC or server. The MFD sends/receives document data to/from Mail server via mail protocol.

(4) FTP server:

The hardware/OS is a general-purpose PC or server. The MFD sends document data to FTP server via FTP.

(5) DNS server:

The hardware/OS is a general-purpose PC or server. The MFD retrieves an IP address from the DNS server using the DNS protocol.

(6) LDAP server

The hardware/OS is a general-purpose PC or server. The MFD acquires identification and authentication information from LDAP server via LDAP. In addition, it acquires SA information of user role assumptions.

(7) Kerberos server

The hardware/OS is a general-purpose PC or server. The MFD acquires identification and authentication information from Kerberos server via Kerberos.

The OS of (1) general user client and (2) system administrator client are assumed to be Windows 7 and Windows 8.1.

The (6) LDAP server and (7) Kerberos server are assumed to be Windows Active Directory.

1.4. TOE Description

This section describes user assumptions and logical/physical scope of this TOE.

1.4.1. User Assumptions

Table 2 specifies the roles of TOE users assumed in this ST.

Table 2: User Role Assumptions

Persons concerned		Role Description
Admi	inistrator of the	An administrator or responsible official of the organization
orgar	nization	which owns and uses TOE.
	General user	A user of TOE functions such as copy, print and fax.
User	System administrator (Key operator + System Administrator Privilege [SA])	A user who is authorized to manage the device using the system administrator mode. A system administrator can refer to and rewrite the TOE setting for device operation and that for security functions via TOE control panel, and Web browser.
Custo	omer engineer (CE)	A user who can configure the TOE operational settings
		using the interface for CE.

1.4.2. Logical Scope and Boundary

The logical scope of this TOE consists of each function of the programs recorded on the controller ROM.

Figure 2 shows the logical architecture of the MFD.

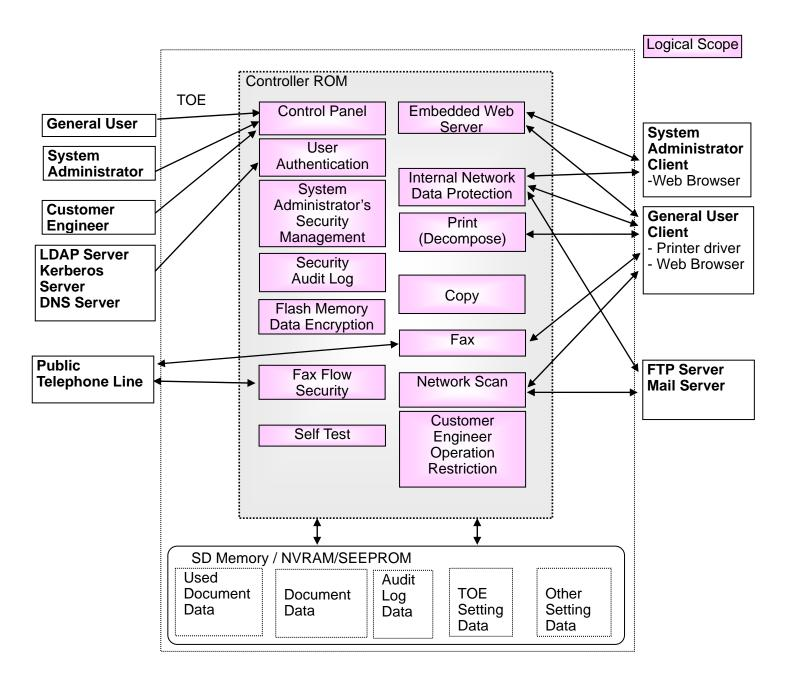


Figure 2: MFD Units and TOE Logical Scope

1.4.2.1. Basic Functions

As shown in Table 3, the TOE provides the functions of control panel, copy, print, network scan, fax, , and Embedded Web Server to general user.

Function	Description
Control Panel	Control panel function is a user interface function for general user, CE, and
Function	system administrator to operate MFD functions.

Conv Eurotion	Convigunction is to read the original data from IIT and print them out
Copy Function	Copy function is to read the original data from IIT and print them out
	from IOT according to the general user's instruction from the control
	panel.
	When more than one copy of an original is ordered, the data read from IIT
	are first stored into the MFD SD memory. Then, the stored data are read
	out from the SD memory for the required number of times so that the
	required number of copies can be made.
Print Function	Print function is to print out the data according to the instruction from a
	general user client. The print data created via printer driver are sent to the
	MFD to be analyzed, decomposed, and printed out from IOT.
	The print function is of two types: the normal print in which the data are
	printed out from IOT directly after decomposed and the Store Print in
	which the bitmap data are temporarily stored in the SD memory and then
	printed out from IOT according to the general user's instruction from the
	control panel.
Network Scan	Network scan function is to read the original data from IIT and
Function	automatically transmit them to a general user client, FTP server, or Mail
	server according to the information set in the MFD. A general user can
	request this function from the control panel.
Fax Function	Fax function is to send and receive fax data. According to the general
	user's instruction from the control panel to send a fax, the original data
	are read from IIT and sent to the destination via public telephone line.
	The document data are received from the sender's machine via public
	telephone line.
Embedded Web	A system administrator can access and rewrite TOE setting data. For this, a
Server Function	system administrator must be authenticated by his/her ID and password
	entered from Web browser of a system administrator client.
L	encercation theory provider of a system daministrator circuit.

1.4.2.2. Security Functions

The security functions provided by the TOE are the following.

(1) Flash Memory Data Encryption

Some data such as the security audit log data and the document data in Faxbox remain in the SD memory even if the machine is powered off. To solve this problem, the document data and security audit log data are encrypted before being stored into the SD memory when operating any function of copy, print, and network scan, fax, or configuring various security function settings.

(2) User Authentication

Access to the TOE functions is restricted to the authorized user.

A user needs to enter his/her ID and password from the Web browser of the general user

client, or MFD control panel.

Only the authenticated user can use the following functions:

a) Functions controlled by the MFD control panel:

Copy, fax (send), network scan, Faxbox, and print (This print function requires the Store Print preset from printer driver. A user must be authenticated from the control panel for print job.)

b) Functions controlled by Embedded Web Server:

Display of device condition, display of job status and its log.

Among the above functions which require user authentication, some particularly act as security functions. The following are the security functions which prevent the unauthorized reading of document data in the SD memory by an attacker who is impersonating an authorized user:

• The Store Print function and the Faxbox function, which require user authentication from the control panel.

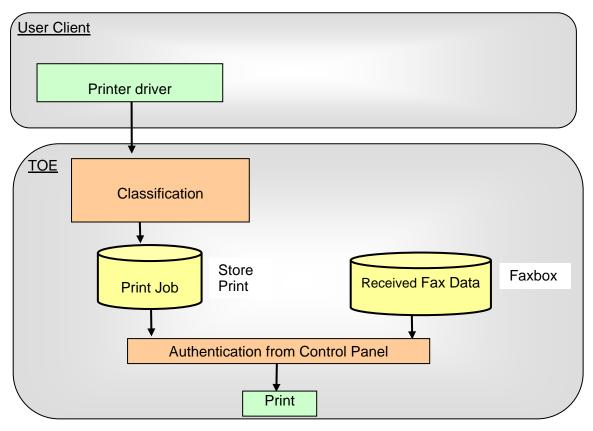


Figure 3 shows the authentication flow of the above functions.

Figure 3: Authentication Flow for Store Print and Faxbox

• Store Print Function

When a user sends a print request from the printer driver in which the Store Print is preset, the print data are decomposed into bitmap data, classified according to the user ID, and

temporarily stored in the corresponding Store Print area within the SD memory. To refer to the stored print data, a user needs to enter his/her ID and password from the control panel. When the user is authenticated, the data on the waiting list corresponding to the user ID are displayed. The user can request printing or deletion of the data on the list.

• Faxbox Function

The received fax data can be stored into Faxbox from Fax board which are not shown in Figure 3.

To store the received fax data into Faxbox, user authentication is not required. The received fax data transmitted over public telephone line are automatically stored into the Faxbox. To print the stored data in the Faxbox, user authentication is required; the MFD compares the user ID and password preset in the device against those entered by a System Administrator from the control panel.

(3) System Administrator's Security Management

To grant a privilege to a specific user, this TOE allows only the authenticated system administrator to access the System Administrator mode which enables him/her to refer to and set the following security functions from the control panel:

- Refer to and set the Time/Date;
- Refer to and set the TLS communication;

Additionally, this TOE allows only the system administrator, who is authenticated from the system administrator client via Web browser using Embedded Web Server, to refer to and set the following security functions via Embedded Web Server:

- Refer to and set the Time/Date;
- Refer to and set the Self Test;
- Set the password of key operator (only a key operator is privileged);
- Refer to and set the ID of SA / general user and set the password(with local authentication only);
- Refer to and set the access denial when system administrator's authentication fails;
- Refer to and set the limit of user password length (with local authentication only);
- Refer to and set the Security Audit Log;
- Refer to and set the TLS communication;
- Refer to and set the IPSec communication;
- Refer to and set the S/MIME communication;
- Create/upload/download an X.509 certificate;
- Refer to and set the User Authentication;
- Refer to and set the general user permission;
- Refer to and set the Customer Engineer Operation Restriction

(4) Customer Engineer Operation Restriction

This TOE allows only the authenticated system administrator to refer to or enable/disable the Customer Engineer Operation Restriction setting from the Embedded Web Server. For this, CE cannot refer to or change the setting of each function described in (3) System Administrator's Security Management.

(5) Security Audit Log

The important events of TOE such as device failure, configuration change, and user operation are traced and recorded based on when and who operated what function. Only a system administrator can supervise or analyze the log data by downloading them in the form of tab-delimited text file via Web browser using Embedded Web Server. To download the log data, TLS communication needs to be enabled.

(6) Internal Network Data Protection

The communication data on the internal network such as document data, security audit log data, and TOE setting data are protected by the following general encryption communication-protocols:

- TLS
- IPSec
- S/MIME

(7) Fax Flow Security

This function prevents unauthorized access to the TOE or the internal network from public telephone line via Fax board that is connected with a controller board by an exclusive USB interface.

(8) Self Test

This TOE can execute the self test function to verify the integrity of TSF executable code and TSF data.

1.4.2.3. Settings for the Secure Operation

System administrator shall set the following to enable security functions in 1.4.2.2.

- Access denial when system administrator's authentication fails Default [5] Times.
- User Passcode Minimum Length Set to [9] characters
- TLS
 Set to [Enabled]

- IPSec
 Set to [Enabled]
- S/MIME
 Set to [Enabled]
- User Authentication
 Set to [Local Authentication] or [Remote Authentication]
- Store Print
 Set to [authority of user to only Store Print]
- Audit Log
 Set to [Enabled]
- Customer Engineer Operation Restriction
 Set to [Enabled]
- Self Test
 Set to [Enabled]

1.4.3. Physical Scope and Boundary

The physical scope of this TOE is the MFD. Figure 4 shows configuration of each unit and TOE physical scope.

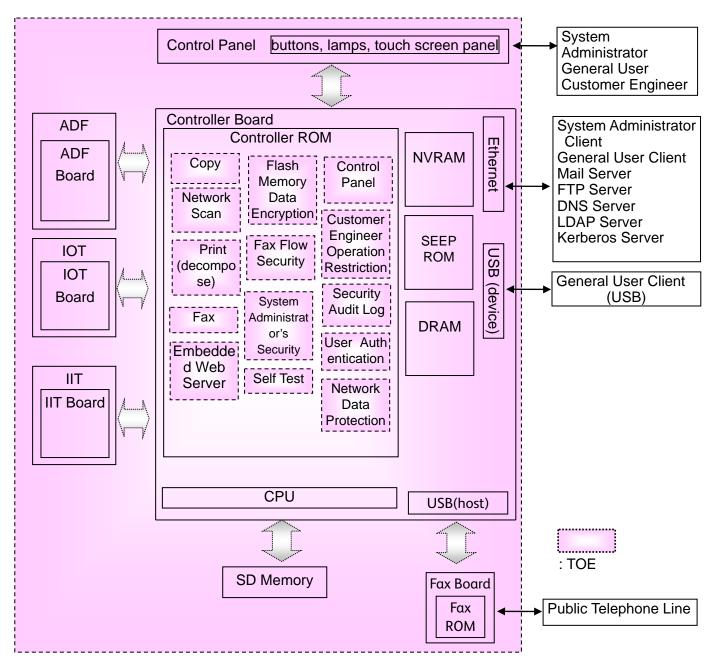


Figure 4: MFD Units and TOE Physical Scope

The MFD consists of the controller board and control panel, IIT, and IOT, ADF, and SD Memory. The controller board is connected to the control panel via the internal interfaces which transmit control data, and the controller board is connected to the IIT board, Fax board, and IOT board via the internal interfaces which transmit document data and control data.

The controller board is a PWB which controls MFD functions of copy, print, network scan, and fax.

The board has a network interface (Ethernet), and local interfaces (USB) and is connected to the IIT board and IOT board.

The control panel is a panel on which buttons, lamps, and a touch screen panel are mounted to use and configure MFD functions of copy, print, network scan, and fax.

FAX board is the interface between a public telephone line and the controller board and is connected to the controller board via USB.

The program is installed in FAXROM inside the FAX board.

The IIT (Image Input Terminal) is a device to scan an original and send its data to the controller board for copy, network scan, and fax functions.

The IOT (Image Output Terminal) is a device to output image data which was sent from the controller board.

The ADF (Auto Document Feeder) is a device to automatically transfer original documents to IIT.

1.4.4. Guidance

The following are the guidance documents for this TOE.

 Xerox VersaLink C7020/C7025/C7030 Color Multifunction Printer User Guide; Version 2.0 October 2017

(SHA256 Hash value:

b6922d2ef69d713559d8f9918b6045ca6eea37b9bfd3bf03979131002454b504)

- Xerox VersaLink Series Multifunction and Single Function Printers System Administrator Guide; Version 2.0 October 2017 (SHA256 Hash value: 55ec10501077ecf5434d2663b080caa91d3ad8b30b612d008afb7e3f79545b50)
- Xerox VersaLink C7020/C7025/C7030 Color Multifunction Printer Security Function Supplementary Guide; Version 1.0 March 2018 (SHA256 Hash value: 08327e27d2d03773d85ab0091b32df65b533ea384fd11b956179e0fa75f1def7)

2. CONFORMANCE CLAIMS

2.1. CC Conformance Claims

This ST and TOE conform to the following evaluation standards for information security (CC):

Common Criteria for Information Technology Security Evaluation Part 1: Introduction and general model, Version 3.1 Revision 4 Japanese Version 1.0 Part 2: Security functional components, Version 3.1 Revision 4 Japanese Version 1.0 Part 3: Security assurance components, Version 3.1 Revision 4 Japanese Version 1.0

The security functional requirements of this ST conform to CC Part 2. The security assurance requirements of this ST conform to CC Part 3.

2.2. PP Claims, Package Claims

2.2.1. PP Claims

There is no applicable Protection Profile.

2.2.2. Package Claims

This Security Target claims EAL2 augmented by ALC_FLR.2.

2.2.3. Conformance Rationale

There is no applicable PP rationale since this ST does not conform to PP.

3. SECURITY PROBLEM DEFINITION

This chapter describes the threats, organizational security policies, and the assumptions for the use of this TOE.

3.1. Threats

3.1.1. Assets Protected by TOE

This TOE protects the following assets (Figure 5):

(1) Right to use MFD functions

The general user's right to use each function of the TOE is assumed as an asset to be protected.

(2) Document data stored for job processing

When a general user uses MFD functions of copy, print, fax, and network scan, the document data are temporarily stored in the SD memory for image processing, transmission, and Store Print. The stored data include general user's confidential information and are assumed as assets to be protected.

(3) Used document data

When a general user uses MFD functions of copy, print, fax, and network scan, the document data are temporarily stored in the SD memory for image processing, transmission, and Store Print. When the jobs are completed or canceled, only the management information is deleted but the data itself remains. The residual data include general user's confidential information and are assumed as assets to be protected.

(4) Security audit log data

In the function of Security Audit Log, the important events such as device failure, configuration change and user operation are recorded in the SD memory based on when and who operated what function. For preventive maintenance and response to the events and detection of unauthorized access, only a system administrator can retrieve the log data stored in MFD by Embedded Web Server.

The log data are assumed as assets to be protected.

(5) TOE setting data

A system administrator can set TOE security functions from the MFD control panel or system administrator client by the function of System Administrator's Security Management. The setting data stored in the TOE (see Table 4) can be a threat to other assets if used without authorization and are assumed as assets to be protected.

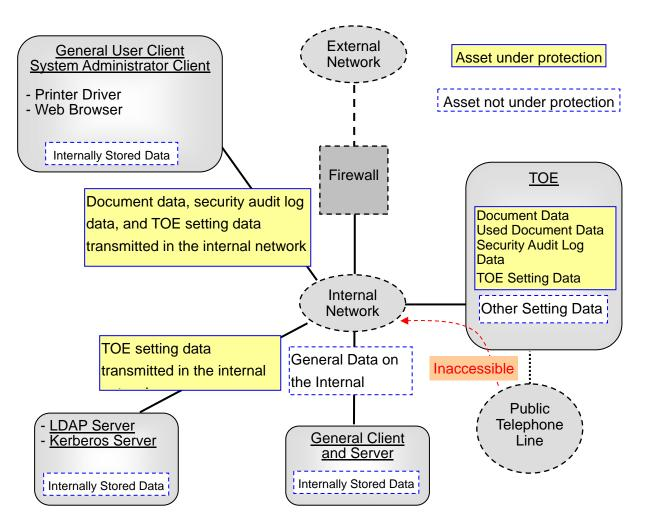


Figure 5: Assets under and not under Protection

Note) The data stored in a general client and server within the internal network and the general data on the internal network are not assumed as assets to be protected. This is because TOE functions prevent the access to the internal network from public telephone line and it cannot be a threat.

Table 4 categorizes the TOE setting data recorded on NVRAM(Include SD memory) and SEEPROM of the controller board.

Categories of TOE Setting Data (Note)				
Data on minimum password length of user password				
Data on password of key operator				
Data on ID and password of SA/General user				
Data on access denial due to authentication failures of system administrator				

Table 4: Categories of TO	OE Setting Data
•	

Categories of TOE Setting Data (Note)				
Data on Customer Engineer Operation Restriction				
Data on Internal Network Data Protection				
Data on Security Audit Log				
Data on user permission				
Data on User Authentication				
Data on date and time*				
Data on Self Test				

Note: The setting data other than TOE setting data are also stored on NVRAM (Include SD memory) and SEEPROM. Those setting data, however, are not assumed as assets to be protected because they do not engage in TOE security functions.

* However, the present time data are not included.

3.1.2. Threats

Table 5 identifies the threats addressed by the TOE. An attacker is considered to have the disclosed information on TOE operations and low-level attack capability.

Threat (Identifier)	Description				
	An attacker may access, read, or alter from control panel or system				
T.CONFDATA	administrator client, the TOE setting data which only a system				
	administrator is allowed to access.				
T.DATA_SEC	An attacker may read or alter document data and security audit log				
	data from control panel or Web browser without authorization.				
	An attacker may intercept or alter document data, security audit log				
T.COMM_TAP	data, and TOE setting data on the internal network.				
T.CONSUME	An attacker may access the TOE and use TOE functions without				
	authorization.				

Table 5: Threats Addressed by the TOE

3.2. Organizational Security Policies

Table 6 below describes the organizational security policy the TOE must comply with.

Organizational Policy (Identifier)	Description						
P.FAX_OPT	TOE shall ensure that the internal network cannot be accessed via						
	public telephone line.						
P.VERIFY	The TOE shall execute self-test to verify the integrity of TSF						
	executable code and TSF data.						
P.CIPHER	The TOE shall encrypt the document data and the security audit log						
	data in the SD memory.						
	(A cryptographic key does not need to be destructed.)						

Table 6: Organizational Security Policy

3.3. Assumptions

Table 7 shows the assumptions for the operation and use of this TOE.

Table 7: Assumptions

Assumption (Identifier)	Description
Personnel Confidence	
A.ADMIN	A system administrator shall have the necessary knowledge of TOE security functions to perform the given role of managing the TOE and shall not operate the TOE with malicious intent.
A.USER	TOE users shall be trained and have competence about the TOE operation and precautions according to the policies of their organization and the product guidance.
Protection Mode	
A.SECMODE	A system administrator shall configure and set the TOE properly according to the security policy of organization and the product guidance document to manage the TOE and its external environment.
A.ACCESS	The TOE is located in a restricted or monitored environment that provides protection from unmanaged access to the physical components and data interfaces of the TOE.

4. SECURITY OBJECTIVES

This chapter describes the security objectives for the TOE and for the environment and the rationale.

4.1. Security Objectives for the TOE

Table 8 defines the security objectives to be accomplished by the TOE.

Security Objectives(Identifier)	Description					
0.AUDITS	The TOE must provide the Security Audit Log function and its log					
0.AUDITS	data which are necessary to monitor unauthorized access.					
O.CIPHER	The TOE must encrypt the document data and security audit log					
U.CIPHER	data to be stored into the SD memory.					
	The TOE must provide encryption communication function to protect					
O.COMM_SEC	the document data, security audit log data, and TOE setting data on					
0.COMM_SEC	the internal network between TOE and the remote from interception					
	and alteration.					
O.FAX_SEC	The TOE must prevent the unauthorized access to the internal					
U.FAX_SEC	network via Fax modem from public telephone line.					
	The TOE must inhibit a general user from accessing the TOE setting					
O.MANAGE	data. The TOE allows only the authenticated system administrator to					
0.MANAOL	access the system administrator mode which enables him/her to					
	configure the security functions.					
	The TOE must provide the function to identify TOE user and allow					
O.USER	only the authorized user to retrieve, and delete the document data					
	and to change the password.					
O.RESTRICT	The TOE must inhibit an unauthorized user from using the TOE					
	functions.					
O.VERIFY	The TOE must provide self-test function to verify the integrity of TSF					
	executable code and TSF data.					

Table 8: S	Security	Ob	jectives	for	the	TOE

4.2. Security Objectives for the Environment

Table 9 defines the security objectives for the TOE environment.

Table 9: Security Objectives for the Environment

Security Objectives(Identifier)	Description					
	A system administrator who is assigned by an organization					
OE.ADMIN	administrator as an appropriate and reliable person for this TOE					
OE.ADMIIN	management and who receives necessary training to manage the					
	TOE.					
	The system administrator shall ensure that users have competence by					
OE.USER	training users about the TOE operation and precautions according to					
	the policies of their organization and the product guidance.					
	A system administrator shall configure and set the TOE properly					
	according to the security policy of organization and the product					
OE.SEC	guidance document to manage the TOE.					
UE.JEC	In addition, a system administrator shall manage the external IT					
	environment according to the security policy of organization and the					
	product guidance document.					
OE.PHYSICAL	The TOE shall be placed in a secure or monitored area that provides					
UE.FITTSICAL	protection from unmanaged physical access to the TOE.					

4.3. Security Objectives Rationale

The security objectives are established to correspond to the assumptions specified in Security Problem Definition, to counter the threats, or to realize the organizational security policies. Table 10 shows assumptions / threats / organizational security policies and the corresponding security objectives. Moreover, Table 11 shows that each defined security problem is covered by the security objectives.

Table 10: Assumptions /	Threats / Organizationa	l Security Policies and th	ne Corresponding Security
•	•		

Security Problems	A.ADMIN	A.USER	A.SECMODE	A.ACCESS	T.CONFDATA	T.COMM_TAP	T.DATA_SEC	T.CONSUME	P.FAX_OPT	P.VERIFY	P. CIPHER
Security Objectives	A.A	A.U	A.S	A.A	T.C	T.C	T.D	T.C	P.F/	P.V	P. 0
0.AUDITS					✓		✓				
O.CIPHER											\checkmark
O.COMM_SEC						✓					
O.FAX_SEC									✓		
O.MANAGE					✓		✓				
O.VERIFY										✓	
O.USER					✓		✓				
O.RESTRICT								✓			
OE.ADMIN	✓										
OE.USER		~									
OE.SEC			\checkmark		\checkmark	\checkmark	\checkmark			~	
OE.PHYSICAL				✓							

<u>Objectives</u>

Table 11: Security Objectives Rationale for Security Problem

Security Problem	Security Objectives Rationale	
	By satisfying the following objective, A.ADMIN can be realized:	
	By OE.ADMIN, a system administrator is assigned by an organization	
A.ADMIN	administrator as an appropriate and reliable person for this TOE	
	management, and receives necessary training to manage the TOE	
	and performs the TOE management according to the guidance.	
	By satisfying the following objective, A.USER can be realized:	
A.USER	By OE.USER, a system administrator trains users about the TOE	
	operation and precautions according to the policies of their	
	organization and the product guidance, and users have competence.	
	By satisfying the following objectives, A.SECMODE can be realized:	
	By OE.SEC, a system administrator shall configure and set the TOE	
A.SECMODE	properly according to the security policy of organization and the	
	product guidance document to manage the TOE.	
	In addition, a system administrator shall manage the external IT	
	environment according to the security policy of organization and the	

Security Problem	Security Objectives Rationale
	product guidance document.
	By satisfying the following objective, A.ACCESS can be realized:
	By OE.PHYSICAL, a system administrator places the TOE in a secure
A.ACCESS	or monitored area that provides protection from unmanaged
	physical access to the TOE.
	By satisfying the following objective, T.CONFDATA can be
	countered:
	By OE.SEC, it is necessary to enable the security functions (i.e. User
	Authentication with Password, System Administrator Password,
	Access Denial due to Authentication Failures, Customer Engineer
	Operation Restriction, and Security Audit Log) and permits only the
	authenticated system administrator to change the TOE setting data.
	In addition, it is necessary to manage the external IT environment
	according to the security policy of organization and the product
T.CONFDATA	guidance document.
	To be specific, this threat can be countered by the following security
	objectives, O.MANAGE, O.USER, and O.AUDITS:
	By O.MANAGE, only the authenticated system administrator is
	allowed to enable/disable the TOE security functions and to refer to
	/ update the TOE setting data.
	By O.USER, only the authorized user is allowed to change the
	password.
	By O.AUDITS, the audit log function necessary to monitor
	unauthorized access and the security audit log data are provided.
T.CONSUME	By satisfying the following objective, T.CONSUME can be countered.
	By O.RESTRICT, the access to the TOE can be controlled.
	By satisfying the following objectives, T.COMM_TAP can be
	countered.
	By OE.SEC, the document data, security audit log data, and TOE
	setting data on the internal network can be protected from
T.COMM_TAP	interception.
	By O.COMM_SEC, the client/server authentication function of
	encryption communication protocol allows only the authorized user
	to send/receive the communication data. Encrypting communication
	data with encryption function also disables the interception and
	alteration of the internal network data (incl. document data, security
	audit log data, and TOE setting data).
	By satisfying the following objectives, T.DATA_SEC can be countered.
T.DATA_SEC	By OE.SEC, it is necessary to enable the following passwords, user
	authentication function, and security audit log function: User

Security Problem	Security Objectives Rationale
	Password, System Administrator Password, Local Authentication or
	Remote Authentication, Security Audit Log. Then, only the
	authenticated user is allowed to access the security audit log data
	and document data. In addition, it is necessary to manage the
	external IT environment according to the security policy of
	organization and the product guidance document.
	By O.USER, only the authenticated user is allowed to read out or
	delete the document data and security audit log data stored in the
	SD memory.
	By O.MANAGE, only the authenticated system administrator is
	allowed to configure the TOE security functions.
	By O.AUDITS, the audit log function necessary to monitor
	unauthorized access and the security audit log data are provided.
	By satisfying the following objectives, O.FAX_SEC can be countered.
D FAX ODT	By O.FAX_SEC, the access to the internal network via public
P.FAX_OPT	telephone line is disabled. This realizes P.FAX_OPT.
	Since the data received from public telephone line are not sent to
	the internal network, the internal network cannot be accessed.
P. VERIFY	By satisfying the following objectives, P .VERIFY can be observed.
	By OE.SEC, it is necessary to enable the following security function,
	and execute self-test to verify the integrity of TSF executable code
	and TSF data.
	-Self Test
	The TOE can execute the self test function to verify the integrity of
	TSF executable code and TSF data.
P.CIPHER	By satisfying the following objective, O.CIPHER can be countered.
	-Flash Memory Data Encryption
	This function makes unauthorized reading of document data or
	security audit log data impossible by encrypting the document data
	or security audit log data stored in the SD memory.
	By satisfying this policy, P.CIPHER can be observed.

5. EXTENDED COMPONENTS DEFINITION

5.1. Extended Components

This ST conforms to CC Part 2 and CC Part 3, and there are no extended components which shall be defined.

6. SECURITY REQUIREMENTS

This chapter describes the security functional requirements, security assurance requirements, and security requirement rationale.

The terms and phrases used in this chapter are defined below.

-	Subject
---	---------

Term/phrase	Definition
System Administrator Process	Operation upon using Faxbox and Store Print when
	the user authentication of System Administrator
	succeeded.
General User Process	Operation upon using Store Print when the user
	authentication of general user succeeded.
Receiving information from	To receive the document data from the sender's
public telephone line	machine via public telephone line, as receiving fax
	data.
Sending information to public	To send the document data to the destination via
telephone line	public telephone line according to the general user's
	instruction from the control panel or client PC, as
	sending fax data.
Sending information to the	To send the Network Scan data to the destination, a
internal network	client PC, within the internal network.
Receiving information from the	To receive the print data from a client PC, within the
internal network.	internal network.

- Object

Term/phrase	Definition
Faxbox	A logical box created in the MFD SD memory. Faxbox
	can store the document data received via fax.
Store Print	A print function in which bitmap data (decomposed
	print data) are temporarily stored in the MFD SD
	memory and then printed out according to the
	authenticated general user's instruction from the
	control panel.
Document data	Document data means all the data including image
	data transmitted across the MFD when any of copy,
	print, network scan or fax functions is operated by a
	general user.
Security Audit Log Data	The chronologically recorded data of important
	events of the TOE. The events such as device failure,
	configuration change, and user operation are

recorded based on when and who caused what event
and its result.

- Operation

Term/phrase	Definition
Delivery	MFD receives the data from public telephone line for
	fax function.
Modify of behavior	To change the settings of the following information:
	User Authentication (Local, Remote)
	Internal Network Data Protection (Certificate and
	encryption type)
Modify	Changes of TSF data and security attributes (user
	identifier).

- Data

Term/phrase	Definition
Data on public telephone line	The data which flow on public telephone line for fax
Fax data	communication.

- Security attributes

Term/phrase	Definition
General User role	Indicates the authority required for general user to
	use the TOE.
System Administrator role	Indicates the authority required for System
	Administrator to use the TOE.
SA role	Indicates the authority required for SA to use the
	TOE.
Key Operator role	Indicates the authority required for key operator to
	use the TOE.
General User identifier	User ID used to authenticate and identify general
	user.
SA identifier	User ID used to authenticate and identify SA.
Key Operator identifier	User ID used to authenticate and identify key
	operator.
Owner identifier of Store Print	User ID of the user who sent a Store Print job.

- Entity outside the TOE

Term/phrase	Definition
System Administrator	This term covers both key operator and SA.
Key Operator	An authorized user who manages MFD maintenance
	and makes TOE security function settings.

System Administrator Privilege	The user(s) who manage MFD maintenance and
(SA)	configure TOE security functions. SA can be
	created/registered by key operator or the other SA
	who is already registered.
General User	Any person who uses copy, network scan, fax, and
	print functions of MFD.

- Other terminology

Term/phrase	Definition	
SHA-2 algorithm	The FIPS-standard cryptographic hash function used	
	for generation of a cryptographic key of SD Memory	
	data.	
AES	The FIPS-standard encryption algorithm used for	
	encryption/decryption of SD memory data.	
Access denial due to	When the number of unsuccessful authentication	
authentication failure of system	attempts has exceeded the specified number of	
administrator ID	times, Identification and authentication of relevant	
	user is inhibited until the TOE is cycled.	
Data on minimum user password	Minimum user password length to set the User	
length	password from MFD control panel.	
	Included in the TOE setting data.	
Data on ID of key operator	ID data for key operator authentication.	
Data on password of key	Password data for key operator authentication.	
operator	Included in the TOE setting data.	
Data on ID of SA	ID data for SA authentication. Included in the TOE	
	setting data.	
Data on password of SA	Password data for SA authentication. Included in the	
	TOE setting data.	
Data on ID of General User	ID data for general user authentication. Included in	
	the TOE setting data.	
Data on password of General	Password data for general user authentication.	
User	Included in the TOE setting data.	
Data on access denial due to	The data on whether to enable/disable access denial	
authentication failures of system	due to authentication failure of system administrator	
administrator	ID. They also incorporate the data on the allowable	
	number of the failures before access denial. Included	
	in the TOE setting data.	

Data on Soqueity Audit Los	The data on whather to on this discribing the function	
Data on Security Audit Log	The data on whether to enable/disable the function	
	to trace/ record the important events of the TOE such	
	as device failure, configuration change, and user	
	operation, based on when and who operated what	
	function.	
Data on User Authentication	The data on whether to enable/disable the	
	authentication function using the data on user	
	authentication when copy, network scan, fax, and	
	print functions of MFD are used. It also incorporates	
	the data on the setting. Included in the TOE setting	
	data.	
Data on User Permission	The data on authority of U.NORMAL. Included in the	
	TOE setting data.	
Data on Internal Network Data	The data on whether to enable/disable the general	
Protection	encryption communication protocols to protect the	
	communication data on the internal network such as	
	document data, security audit log data, and TOE	
	setting data. They also incorporate the data on the	
	setting. Included in the TOE setting data.	
Data on Customer Engineer	The data on whether to enable/disable Customer	
Operation Restriction	Engineer Operation Restriction. Included in the TOE	
	setting data.	
Data on date and time	The data on the time zone / summer time	
	information / present date and time Included in the	
	TOE setting data.	
Data on Self Test	The data on whether to enable/disable the functions	
	related to Self Test. Included in the TOE setting data.	
Public telephone line	The line/network on which the data flow for fax	
	communication.	
System Administrator mode	An operation mode that enables a system	
	administrator to refer to and rewrite TOE setting for	
	device operation and that for security functions	
	according to the operational environment. This mode	
	is distinguished from the operation mode that	
	enables a general user to use the MFD functions.	
Certificate	Defined in the X.509 which is recommended by	
	ITU-T. The data for user authentication (name,	
	identification name, organization where he/she	
	belongs to, etc.), public key, expiry date, serial	
	number, signature, etc.	
	,	

Printer driver	Software to convert the data on a general user client	
	into print data written in page description language	
	(PDL), a readable format for MFD. Used on the user	
	client.	

6.1. Security Functional Requirements

Security functional requirements which the TOE offers are described below. The security functional requirements are based on the class and component which are specified by the [CC part 2].

6.1.1.	Class FAU:	Security audit	
	FAU_GEN.1	Audit data generation	
	Hierarchical to:	No other components.	
	Dependencies:	FPT_STM.1 Reliable time stamps	
	FAU_GEN.1.1	The TSF shall be able to generate an audit record of the following auditable events:	
		a) Start-up and shutdown of the audit functions;	
		b) All auditable events for the [selection, choose one of: minimum,	
		basic, detailed, not specified] level of audit; and	
		c) [assignment: other specifically defined auditable events].	
		[selection, choose one of: minimum, basic, detailed, not specified] - not specified	
		[assignment: other specifically defined auditable events]	
		- the actions to be audited (defined by CC) and the corresponding	
		auditable events (events to be recorded as execution log) of TOE.	

Shown	in	Table 12	
2110///1		TUDIE IZ	

Functional	Actions to be audited (defined by CC)	Auditable events of
Requirements		TOE
FAU_GEN.1	None	-
FAU_SAR.1	a) Basic: Reading of information from the audit records.	Basic: Successful download of security audit log data.
FAU_SAR.2	a) Basic: Unsuccessful attempts to read information from the audit records.	Basic: Unsuccessful download of security audit log data.
FAU_STG.1	None	-
FAU_STG.4	a) Basic: Actions taken due to the audit storage failure.	None
FCS_CKM.1	a) Minimal: Success and failure of the activity.b) Basic: The object attribute(s), and objectvalue(s) excluding any sensitive information	None

Table 12: Auditable Events of TOE and Individually Defined Auditable Events

	(e.g. secret or private keys).	
FCS_COP.1	a) Minimal: Success and failure, and the type of	None
—	cryptographic operation.	
	b) Basic: Any applicable cryptographic mode(s)	
	of operation, subject attributes and object	
	attributes.	
FDP_ACC.1	None	-
FDP_ACF.1	a) Minimal: Successful requests to perform an	Basic:
	operation on an object covered by the SFP.	User name, job
	b) Basic: All requests to perform an operation on	information, and
	an object covered by the SFP.	success/failure
	c) Detailed: The specific security attributes used	regarding access to
	in making an access check.	Faxbox and execution
		of Store Print.
FDP_IFC.1	None	-
FDP_IFF.1	a) Minimal: Decisions to permit requested	None
	information flows.	
	b) Basic: All decisions on requests for	
	information flow.	
	c) Detailed: The specific security attributes used	
	in making an information flow enforcement	
	decision.	
	d) Detailed: Some specific subsets of the	
	information that has flowed based upon policy	
	goals (e.g. auditing of downgraded material).	
FIA_AFL.1	a) Minimal: the reaching of the threshold for the	<minimal></minimal>
	unsuccessful authentication attempts and the	Authentication lock of
	actions (e.g. disabling of a terminal) taken and	system administrator
	the subsequent, if appropriate, restoration to	Authentication failure
	the normal state (e.g. re-enabling of a terminal).	
FIA_ATD.1	None	-
FIA_SOS.1	a) Minimal: Rejection by the TSF of any tested	<individually defined<="" td=""></individually>
	secret;	auditable events>
	b) Basic: Rejection or acceptance by the TSF of	Registration of user and
	any tested secret;	changes in user
	c) Detailed: Identification of any changes to the	registration data
	defined quality metrics	(password)
FIA_UAU.1	a) Minimal: Unsuccessful use of the	< Basic >
	authentication mechanism;	Success/failure of

	b) Basic: All use of the authentication	authentication
	mechanism. c) Detailed: All TSF mediated actions performed	
	before authentication of the user.	
FIA_UAU.7	None	-
FIA_UID.1	a) Minimal: Unsuccessful use of the user	< Basic >
	identification mechanism, including the user	Success/failure of
	identity provided;	authentication
	b) Basic: All use of the user identification	
	mechanism, including the user identity provided.	
FIA_USB.1	a) Minimal: Unsuccessful binding of user	< Basic >
	security attributes to a subject (e.g. creation of a	Registration of system
	subject).	administrator, and
	b) Basic: Success and failure of binding of user	changes in user
	security attributes to a subject (e.g. success or	registration data (role)
	failure to create a subject).	
FMT_MOF.1	a) Basic: All modifications in the behavior of the	<basic></basic>
	functions in the TSF.	Changes in security
		function configuration.
FMT_MSA.1	a) Basic: All modifications of the values of	<basic></basic>
	security attributes.	User name, job
		information, and
		success/failure
		regarding access to
		Faxbox and execution
		of Store Print.
FMT_MSA.3	a) Basic: Modifications of the default setting of	None
	permissive or restrictive rules.	
	b) Basic: All modifications of the initial values of	
	security attributes.	
FMT_MTD.1.	a) Basic: All modifications to the values of TSF	<individually defined<="" td=""></individually>
	data.	auditable events>
		Changes in registration
		data (password) of
		system administrator,
		and in the setting of
		security functions.
FMT_SMF.1	a) Minimal: Use of the management functions.	< Minimal >
		Access to system
		administrator mode

FMT_SMR.1	a) Minimal: modifications to the group of users that are part of a role;	<minimal> Registration of system</minimal>
	b) Detailed: every use of the rights of a role.	administrator, changes
		in user registration
		data (role), and
		deletion of system
		administrator
FPT_STM.1	a) Minimal: changes to the time;	<minimal></minimal>
	b) Detailed: providing a timestamp.	Changes in time
		setting.
FPT_TST.1	a) Minimal: Termination of an interactive	<basic></basic>
	session by the session locking mechanism.	Execution of Self Test
		and the test result
FTP_ITC.1	a)Minimal: Failure of the trusted channel	<minimal></minimal>
	functions.	Failure of the trusted
	b) Minimal: Identification of the initiator and	Communication within
	target of failed trusted channel functions.	a specified period of
	c) Basic: All attempted uses of the trusted	time, and client host
	channel functions.	data (host name or IP
	d) Basic: Identification of the initiator and	address)
	target of all trusted channel functions.	

FAU_GEN.1.2	The TSF shall record within each audit record at least the following information:
	 Date and time of the event, type of event, subject identity (if applicable), and the outcome (success or failure) of the event; and
	 b) For each audit event type, based on the auditable event definitions of the functional components included in the PP/ST, [assignment: other audit relevant information].
	[assignment: other audit relevant information]. - <i>none</i>
FAU_SAR.1:	Audit review
Hierarchical to:	No other components.
Dependencies:	FAU_GEN.1 Audit data generation
FAU_SAR.1.1	The TSF shall provide [assignment: authorized users] with the capability to read [assignment: list of audit information] from the audit records.

FAU_SAR.1.2	The TSF shall provide the audit records in a manner suitable for the user to interpret the information.
	[assignment: authorized users] - system administrator [assignment: list of audit information] - all log information
FAU_SAR.1.2	The TSF shall provide the audit records in a manner suitable for the user to interpret the information.
FAU_SAR.2 Hierarchical to: Dependencies:	Restricted audit review No other components. FAU_SAR.1 Audit review
FAU_SAR.2.1	The TSF shall prohibit all users read access to the audit records, except those users that have been granted explicit read-access.
FAU_STG.1 Hierarchical to: Dependencies:	Protected audit trail storage No other components. FAU_GEN.1 Audit data generation
FAU_STG.1.1	The TSF shall protect the stored audit records in the audit trail from unauthorized deletion.
FAU_STG.1.2	The TSF shall be able to [selection, choose one of: prevent, detect] unauthorized modifications to the stored audit records in the audit trail.
	[selection, choose one of: prevent, detect] - <i>prevent</i>
FAU_STG.4 Hierarchical to: Dependencies:	Prevention of audit data loss FAU_STG.3 Action in case of possible audit data loss FAU_STG.1 Protected audit trail storage
FAU_STG.4.1	The TSF shall [selection, choose one of: "ignore audited events", "prevent audited events, except those taken by the authorized user with special rights", "overwrite the oldest stored audit records"] and [assignment: other actions to be taken in case of audit storage failure] if the audit trail is full.

6.1

		[selection, choose one of: "ignore audited events", "prevent audited events, except those taken by the authorized user with special rights", "overwrite the oldest stored audit records"] - overwrite the oldest stored audit records [assignment: other actions to be taken in case of audit storage failure] - no other actions to be taken
.2.	Class FCS: FCS_CKM.1 Hierarchical to: Dependencies:	Cryptographic support Cryptographic key generation No other components [FCS_CKM.2 Cryptographic key distribution, or FCS_COP.1 Cryptographic operation] FCS_CKM.4 Cryptographic key destruction
	FCS_CKM.1.1	TSF shall generate cryptographic keys in accordance with a specified cryptographic key generation algorithm [assignment: cryptographic key generation algorithm] and specified cryptographic key sizes [assignment: cryptographic key sizes] that meet the following: [assignment: list of standards]. [assignment: list of standards] - <i>FIPS PUB 180-2</i> [assignment: cryptographic key generation algorithm] - <i>SHA-2</i> algorithm [assignment: cryptographic key sizes] - <i>256bits</i>
	FCS_COP.1 Hierarchical to: Dependencies:	Cryptographic operation No other components [FDP_ITC.1 Import of user data without security attributes, or FDP_ITC.2 Import of user data with security attributes, or FCS_CKM.1 Cryptographic key generation] FCS_CKM.4 Cryptographic key destruction
	FCS_COP.1.1	The TSF shall perform [assignment: list of cryptographic operations] in accordance with a specified cryptographic algorithm [assignment: cryptographic algorithm] and cryptographic key sizes [assignment: cryptographic key sizes] that meet the following: [assignment: list of standards].
		[assignment: list of standards]

	 FIPS PUB 197 [assignment: cryptographic algorithm] AES [assignment: cryptographic key sizes] 256bits [assignment: list of cryptographic operations] encryption of the document data and security audit log data to be stored in the SD memory and decryption of the document data and security audit log data retrieved from the SD memory.
6.1.3. Class FDP: FDP_ACC.1 Hierarchical to: Dependencies:	User data protection Subset access control No other components. FDP_ACF.1 Security attribute based access control
FDP_ACC.1.1	The TSF shall enforce the [assignment: access control SFP] on [assignment: list of subjects, objects, and operations among subjects and objects covered by the SFP]. [assignment: access control SFP] - <i>MFD access control SFP</i> [assignment: list of subjects, objects, and operations among subjects
	[assignment: list of subjects, objects, and operations among subjects and objects covered by the SFP]. - subjects, objects, and operations between subjects and objects listed in Table 13

Table 13: Operations between Subjects and Objects Covered by MFD Access Control SFP

Subject	Object	Operation
System Administrator	Faxbox	Print of document data
process		
System Administrator	Store Print	Deletion of document data
process		Print of document data
General User Process		

FDP_ACF.1	Security attribute based access control
Hierarchical to:	No other components.
Dependencies:	FDP_ACC.1 Subset access control
	FMT_MSA.3 Static attribute initialization
FDP_ACF.1.1	The TSF shall enforce the [assignment: access control SFP] to objects
	based on the following: [assignment: list of subjects and objects

controlled under the indicated SFP, and for each, the SFP-relevant security attributes, or named groups of SFP-relevant security attributes].

[assignment: access control SFP] *MFD access control SFP*[assignment: list of subjects and objects controlled under the indicated SFP, and for each, the SFP-relevant security attributes, or named groups of SFP-relevant security attributes]. *General user identifier corresponding to the general user process,* System Administrator identifier corresponding to the System Administrator process *Owner identifier of Store Print*

FDP_ACF.1.2The TSF shall enforce the following rules to determine if an operation
among controlled subjects and controlled objects is allowed:
[assignment: rules governing access among controlled subjects and
controlled objects using controlled operations on controlled objects].

[assignment: rules governing access among controlled subjects and controlled objects using controlled operations on controlled objects]. - the rules, shown in Table 14, for controlling the access among controlled subjects using the controlled operations on the controlled objects

Table 14: Rules for Access Control

Rules for Faxbox Operation in the General User Process		
-In the General User process, the Faxbox operation is not permitted.		
Rules for Store Print Operation in the General User Process and System		
Administrator Process		
- Deletion and print of document data		
When the general user identifier and System Administrator identifier of the general		
user process and System Administrator process match the owner identifier of Store		
Print, print and deletion of the document data inside are allowed. When the		
document data are deleted, the corresponding Store Print area is also deleted.		

FDP_ACF.1.3 The TSF shall explicitly authorize access of subjects to objects based on the following additional rules: [assignment: rules, based on security attributes, that explicitly authorize access of subjects to objects].

> [assignment: rules, based on security attributes, that explicitly authorise access of subjects to objects].

- the rules, shown in Table 15, for explicitly authorizing access of the subject to an object based on security attributes.

Table 15: Rules for Explicit Access Authorization

Rule for Faxbox Operation in the System Administrator Process

- In the System Administrator process, printing of the document data stored in the Faxbox is allowed.

-Deletion of the document data stored in the Faxbox is not permitted.

FDP_ACF.1.4 The TSF shall explicitly deny access of subjects to objects based on the following additional rules [assignment: rules, based on security attributes, that explicitly deny access of subjects to objects].

[assignment: rules, based on security attributes, that explicitly deny access of subjects to objects]. - *no rules that explicitly deny the access*

FDP_IFC.1	Subset information flow control
Hierarchical to:	No other components
Dependencies:	FDP_IFF.1 Simple security attributes

FDP_IFC.1.1 The TSF shall enforce the [assignment: information flow control SFP] on [assignment: list of subjects, information, and operations that cause controlled information to flow to and from controlled subjects covered by the SFP].

> [assignment: list of subjects, information, and operations that cause controlled information to flow to and from controlled subjects covered by the SFP]

- subjects, information, and operations that cause the information to flow, which are listed in Table 16.

Table 16: Subjects, Information, and Operations that cause the information to flow

Subject	Information	Operation
Receiving information from public	Data on public	Delivery
telephone line	telephone line	
Sending information to the internal		
network		

[assignment: information flow control SFP]

- Fax information flow control SFP

FDP_IFF.1 Hierarchical to: Dependencies:	Simple security attributes No other components FDP_IFC.1 Subset information flow control FMT_MSA.3 Static attribute initialization
FDP_IFF.1.1	The TSF shall enforce the [assignment: information flow control SFP] based on the following types of subject and information security attributes: [assignment: list of subjects and information controlled under the indicated SFP, and for each, the security attributes].
	[assignment: information flow control SFP] - <i>Fax information flow control SFP</i> [assignment: list of subjects and information controlled under the indicated SFP, and for each, the security attributes]
	- none. (Sending information to public telephone line, receiving information from the internal network, and the corresponding data on the public telephone line are not controlled under the Fax information flow control SFP).
FDP_IFF.1.2	The TSF shall permit an information flow between a controlled subject and controlled information via a controlled operation if the following rules hold: [assignment: for each operation, the security attribute-based relationship that must hold between subject and information security attributes].
	[assignment: for each operation, the security attribute-based relationship that must hold between subject and information security attributes] - the data received from public telephone line must not be sent to the internal network at any case
FDP_IFF.1.3	The TSF shall enforce the [assignment: additional information flow control SFP rules].
	[assignment: additional information flow control SFP rules] - <i>none.</i>
FDP_IFF.1.4	The TSF shall explicitly authorize an information flow based on the following rules: [assignment: rules, based on security attributes, that

explicitly authorize information flows].

[assignment: rules, based on security attributes, that explicitly authorize information flows] - none.

FDP_IFF.1.5 The TSF shall explicitly deny an information flow based on the following rules: [assignment: rules, based on security attributes, that explicitly deny information flows].

[assignment: rules, based on security attributes, that explicitly deny information flows]. - none.

- 6.1.4. Class FIA:Identification and authenticationFIA_AFL.1 (1)Authentication failure handlingHierarchical to:No other componentsDependencies:FIA_UAU.1 Timing of authentication
 - FIA_AFL.1.1 (1) The TSF shall detect when [selection: [assignment: positive integer number], an administrator configurable positive integer within [assignment: range of acceptable values]] unsuccessful authentication attempts occur related to [assignment: list of authentication events].

[assignment: list of authentication events] *key operator authentication*[selection: [assignment: positive integer number], an administrator configurable positive integer within [assignment: range of acceptable values]
[assignment: positive integer number]
[assignment: positive integer number]

- 5

FIA_AFL.1.2 (1) When the defined number of unsuccessful authentication attempts has been [selection: met, surpassed], the TSF shall [assignment: list of actions].

[selection: met, surpassed] - *met* [assignment: list of actions] - Identification and authentication of key operator is inhibited until

TOE is cycled

FIA_AFL.1(2) Hierarchical to: Dependencies:	Authentication failure handling No other components FIA_UAU.1 Timing of authentication
FIA_AFL.1.1 (2)	The TSF shall detect when [selection: [assignment: positive integer number], an administrator configurable positive integer within [assignment: range of acceptable values]] unsuccessful authentication attempts occur related to [assignment: list of authentication events].
	[assignment: list of authentication events] - <i>SA authentication (with local authentication)</i> [selection: [assignment: positive integer number] , an administrator configurable positive integer within [assignment: range of acceptable values] - [assignment: positive integer number] [assignment: positive integer number] - 5
FIA_AFL.1.2 (2)	When the defined number of unsuccessful authentication attempts has been [selection: met, surpassed], the TSF shall [assignment: list of actions]. [selection: met, surpassed] - met [assignment: list of actions] - Identification and authentication of relevant user is inhibited until TOE is cycled.
FIA_ATD.1 Hierarchical to: Dependencies:	User attribute definition No other components. No dependencies.
FIA_ATD.1.1	The TSF shall maintain the following list of security attributes belonging to individual users: [assignment: list of security attributes].
	[assignment: list of security attributes]. - <i>Key Operator role</i> - <i>SA role</i>

- General User role

FIA_SOS.1 Hierarchical to: Dependencies:	Verification of secrets No other components. No dependencies.
FIA_SOS.1.1	The TSF shall provide a mechanism to verify that secrets (user password when local authentication is used) meet [assignment: a defined quality metric].
	[assignment: a defined quality metric]. - Password length is restricted to 9 or more characters
FIA_UAU.1 Hierarchical to: Dependencies:	Timing of authentication No other components FIA_UID.1 Timing of identification
FIA_UAU.1.1	The TSF shall allow [assignment: list of TSF mediated actions] on behalf of the user to be performed before the user is authenticated.
	[assignment: list of TSF mediated actions] - data receive from public telephone line - storing the print job delivered from user client
FIA_UAU.1.2	The TSF shall require each user to be successfully authenticated before allowing any other TSF-mediated actions on behalf of that user.
FIA_UAU.7 Hierarchical to:	Protected authentication feedback No other components
Dependencies:	FIA_UAU.1 Timing of authentication
FIA_UAU.7.1	The TSF shall provide only [assignment: list of feedback] to the user while the authentication is in progress.
	[assignment: list of feedback] - display of asterisks ("*") to hide the entered password characters
FIA_UID.1 Hierarchical to: Dependencies:	Timing of identification No other components. No dependencies
FIA_UID.1.1	The TSF shall allow [assignment: list of TSF-mediated actions] on behalf of the user to be performed before the user is identified.

[assignment: list of TSF-mediated actions] - fax receive from public telephone line

- FIA_UID.1.2 The TSF shall require each user to be successfully identified before allowing any other TSF-mediated actions on behalf of that user.
- FIA_USB.1User-subject binding Hierarchical to: No other components.Dependencies:FIA_ATD.1 User attribute definition
- FIA_USB.1.1 The TSF shall associate the following user security attributes with subjects acting on the behalf of that user: [assignment: list of user security attributes].

[assignment: list of user security attributes].

- Key Operator role
- SA role
- General User role
- FIA_USB.1.2 The TSF shall enforce the following rules on the initial association of user security attributes with subjects acting on the behalf of users: [assignment: rules for the initial association of attributes].

[assignment: rules for the initial association of attributes]. - none

FIA_USB.1.3 The TSF shall enforce the following rules governing changes to the user security attributes associated with subjects acting on the behalf of users: [assignment: rules for the changing of attributes].

[assignment: rules for the changing of attributes]. - none

- 6.1.5. Class FMT:Security managementFMT_MOF.1Management of security functions behaviorHierarchical to:No other componentsDependencies:FMT_SMR.1 Security rolesFMT_SMF.1 Specification of Management Functions
 - FMT_MOF.1.1 The TSF shall restrict the ability to [selection: determine the behavior of, disable, enable, modify the behavior of] the functions [assignment:

list of functions] to [assignment: the authorized identified roles].

[selection: determine the behavior of, disable, enable, modify the behavior of]

- enable, disable, or modify the behavior of

[assignment: list of functions]

- for security listed in Table 17

[assignment: the authorized identified roles]

- the roles listed in Table 17

Table 17: List of Security Functions

Security Functions	Operations	Roles
Access denial due to authentication failure	enable, disable	System
of system administrator ID		Administrator
User Authentication	enable, disable,	System
	modify	Administrator
Security Audit Log	enable, disable	System
		Administrator
Internal Network Data Protection	enable, disable,	System
	modify	Administrator
Customer Engineer Operation Restriction	enable, disable	System
		Administrator
Self Test	enable, disable	System
		Administrator

FMT_MSA.1	Management of security attributes
Hierarchical to:	No other components.
Dependencies:	[FDP_ACC.1 Subset access control, or
	FDP_IFC.1 Subset information flow control]
	FMT_SMR.1 Security roles
	FMT_SMF.1 Specification of Management Functions
FMT_MSA.1.1	The TSF shall enforce the [assignment: access control SFP(s), information flow control SFP(s)] to restrict the ability to [selection: change default, query, modify, delete, [assignment: other operations]] the security attributes [assignment: list of security attributes] to [assignment: the authorized identified roles].
	[assignment: access control SFP(s), information flow control SFP(s)] - <i>MFD access control SFP</i> [selection: change default, query, modify, delete, [assignment: other

operations]]

- query, modify, delete,[assignment: other operations]
- [assignment: other operations]
- create
- [assignment: list of security attributes]
- user identifier, and Store Print owner identifier
- [assignment: the authorized identified roles].
- the operations and roles listed in Table 18

Table 18: Security Attributes and Authorized Roles

Security Attribute	Operations	Roles
Key operator identifier	query	System
		Administrator
SA identifier (with local	query, delete, create	System
authentication only)		Administrator
General user identifier (with local	query, delete, create	System
authentication only)		Administrator
Store Print owner identifier	query, delete, create	System
		Administrator
		General user

FMT_MSA.3 Hierarchical to: Dependencies:	Static attribute initialization No other components. FMT_MSA.1 Management of security attributes FMT_SMR.1 Security roles
FMT_MSA.3.1	The TSF shall enforce the [assignment: access control SFP, information flow control SFP] to provide [selection, choose one of: restrictive, permissive, [assignment: other property]] default values for security attributes that are used to enforce the SFP.
	[assignment: access control SFP, information flow control SFP] - <i>MFD access control SFP</i> [selection, choose one of: restrictive, permissive, [assignment: other property]] - [assignment: other property] - Initialization property in Table 19 <u>Table 19 Initialization property</u>

Object Security Attributes Default

store print	Owner identifier of store	Creator's user identifier and	
	print	available user identifier	
	·	<u>.</u>	
FMT_MSA.3.2	The TSF shall allow the [assignment: the authorized identified roles] to		
	specify alternative initial values to override the default values when an		
	object or information is created.		
	[assignment: the authorized identified roles]		
	- none		
FMT_MTD.1	Management of TSF data		
Hierarchical to:	No other components		
Dependencies:	FMT_SMR.1 Security roles		
·	FMT_SMF.1 Specification of Man	agement Functions	
FMT_MTD.1.1	The TSF shall restrict the ability to [selection: change default, query,		
	modify, delete, clear, [assignment: other operations]] the [assignment:		
	list of TSF data] to [assignment: the authorized identified roles].		
	[selection: change default, query,	modify, delete, clear, [assignment:	
	other operations]]		
	- query, modify, delete		
	[assignment: other operations]]		
	- create		
	[assignment: list of TSF data]		
	- TSF data listed in Table 19		
	[assignment: the authorized iden	tified roles].	
	- the roles listed in Table 20		

Table 20: Operation of TSF Data

TSF Data	Operations	Roles
Data on key operator Password	modify	Key operator
Data on SA ID (with local	query, delete, create	System
authentication only)		Administrator
Data on SA Password (with local	modify	System
authentication only)		Administrator
Data on General user ID (with local	query, delete, create	System
authentication only)		Administrator

Data on General user Password (with	modify	System
local authentication only)		Administrator
		General user
Data on User Authentication	query, modify	System
		Administrator
Data on minimum password length of	1.6	System
user password (with local	query, modify	Administrator
authentication only)		
Data on User permission		System
	query, modify	Administrator
Data on Access denial due to	query, modify	System
authentication failure of system		Administrator
administrator		
Data on Security Audit Log	query, modify	System
		Administrator
Data on Internal Network Data	query, modify, delete	System
Protection		Administrator
Data on Customer Engineer	query, modify	System
Operation Restriction		Administrator
Data on date and time	query, modify	System
		Administrator
Data on Self Test	query, modify	System
		Administrator

FMT_SMF.1	Specification of Management Functions
Hierarchical to:	No other components

Dependencies: No dependencies

FMT_SMF.1.1 The TSF shall be capable of performing the following management functions: [assignment: list of management functions to be provided by the TSF].

[assignment: list of management functions to be provided by the TSF] - Security Management Functions listed in Table 21

Functional requirements	Management items defined by CC	Management functions of TOE
FAU_GEN.1	There are no management activities foreseen.	Management of data on Security Audit Log settings
FAU_SAR.1	a) maintenance (deletion, modification, addition) of the group of users with read	Management of data on key operator (password)

Table 21: Security Management Functions Provided by TSF

	access right to the audit records.	Management of data on SA
		(ID and password) (with
FAU_SAR.2	News	local authentication only)
	None	
FAU_STG.1	None	-
FAU_STG.4	a) maintenance (deletion, modification,	None Reason: The control
	addition) of actions to be taken in case	parameter of audit log is
	of audit storage failure.	fixed and is not managed.
FCS_CKM.1	None	-
FCS_COP.1	None	-
FDP_ACC.1	None	-
FDP_ACF.1	a) Managing the attributes used to make	Management of owner identifier of store print
	explicit access or denial based decisions.	Management of data on user permission
FDP_IFC.1	None	-
FDP_IFF.1	a) Managing the attributes used to make explicit access based decisions.	None Reason: Access is restricted and does not need to be managed.
FIA_AFL.1	a) Management of the threshold for unsuccessful authentication attempts; b) Management of actions to be taken in the event of an authentication failure.	Management of allowable number of system administrator's authentication failures Management of Access Denial
FIA_ATD.1	a) if so indicated in the assignment, the	None
	authorized administrator might be able	Reason: There are no additional security
	to define additional security attributes	attributes and there are no
	for users.	additional security attributes to be managed.
FIA_SOS.1	a) the management of the metric used to	- Management of data on
	verify the secrets.	minimum password length of user password
FIA_UAU.1	a) Management of the authentication	- Management of data on
	data by an administrator;	key operator(password)
	b) Management of the authentication	- Management of data on
	data by the associated user;	SA and general user (ID and
	c) Managing the list of actions that can	password) (with local
	be taken before the user is authenticated.	authentication only)
		-
		- Management of data on
	Nana	user authentication.
FIA_UAU.7 FIA_UID.1	None	-
	a) The management of the user	- Management of data on
	identities.	SA and general user (ID)
	b) If an authorised administrator can change the actions allowed before	(with local authentication

	identification, the managing of the action lists.	only) - Management of data on user authentication.
FIA_USB.1	 a) an authorized administrator can define default subject security attributes. b) an authorized administrator can change subject security attributes. 	None Reason: Action and security attributes are fixed and are not managed.
FMT_MOF.1	a) Managing the group of roles that can interact with the functions in the TSF;	Management of data on Customer Engineer Operation Restriction
FMT_MSA.1	 a) managing the group of roles that can interact with the security attributes; b) management of rules by which security attributes inherit specified values. 	None Reason: The role group is fixed and is not managed.
FMT_MSA.3	 a) managing the group of roles that can specify initial values; b) managing the permissive or restrictive setting of default values for a given access control SFP; c) management of rules by which security attributes inherit specified values. 	None Reason: The role group is only a system administrator and is not managed.
FMT_MTD.1.	a) Managing the group of roles that can interact with the TSF data.	Management of data on Customer Engineer Operation Restriction
FMT_SMF.1 FMT_SMR.1	None a) Managing the group of users that are part of a role.	- None Reason: The role group is fixed and is not managed
FPT_STM.1	a) management of the time.	Management of time and data.
FPT_TST.1	 a) management of the conditions under which TSF self testing occurs, such as during initial start-up, regular interval, or under specified conditions; b) management of the time interval if appropriate. 	Management of data on Self Test.
FTP_ITC.1	a) Configuring the actions that require trusted channel, if supported.	Management of data on Internal Network Data Protection.

FMT_SMR.1	Security roles
Hierarchical to:	No other components
Dependencies:	FIA_UID.1 Timing of identification

	FMT_SMR.1.1	The TSF shall maintain the roles [assignment: the authorized identified roles].
		[assignment: the authorized identified roles]
		- system administrator, SA, general user
	FMT_SMR.1.2	The TSF shall be able to associate users with roles.
6.1.6.	Class FPT:	Protection of the TSF
	FPT_STM.1	Reliable time stamps
	Hierarchical to:	No other components.
	Dependencies:	No dependencies.
	FPT_STM.1.1	The TSF shall be able to provide reliable time stamps.
	FPT_TST.1	TSF testing
	Hierarchical to:	No other components.
	Dependencies:	No dependencies.
	FPT_TST.1.1	The TSF shall run a suite of self tests [selection: during initial start-up, periodically during normal operation, at the request of the authorised user, at the conditions [assignment: conditions under which self test should occur]] to demonstrate the correct operation of [selection: [assignment: parts of TSF], the TSF].
		[selection: during initial start-up, periodically during normal operation, at the request of the authorised user, at the conditions [assignment: conditions under which self test should occur]] - at the conditions [assignment: conditions under which self test should occur] [assignment: conditions under which self test should occur]
		- at initiation under which self test is set
		[selection: [assignment: parts of TSF], the TSF].
		- [assignment: parts of TSF]
		- TSF executable code
	FPT_TST.1.2	The TSF shall provide authorised users with the capability to verify the integrity of [selection: [assignment: parts of TSF data], TSF data].
		[selection: [assignment: parts of TSF data], TSF data] - [assignment: parts of TSF data]

- TSF data (excluding audit log data and present time data)

FPT_TST.1.3 The TSF shall provide authorised users with the capability to verify the integrity of [selection: [assignment: parts of TSF], TSF].

[selection: [assignment: parts of TSF], TSF] - assignment: parts of TSF - TSF executable code

- 6.1.7. Class FTP: Trusted path/channels FTP_ITC.1 Inter-TSF trusted channel Hierarchical to: No other components. Dependencies: No dependencies.
 - FTP_ITC.1.1 The TSF shall provide a communication channel between itself and another trusted IT product that is logically distinct from other communication channels and provides assured identification of its end points and protection of the channel data from modification or disclosure.
 - FTP_ITC.1.2 The TSF shall permit [selection: the TSF, another trusted IT product] to initiate communication via the trusted channel.

[selection: the TSF, another trusted IT product] - the TSF, another trusted IT product

FTP_ITC.1.3 The TSF shall initiate communication via the trusted channel for [assignment: list of functions for which a trusted channel is required].

[assignment: list of functions for which a trusted channel is required]. - TOE communication service via Web, communication service for printer driver, communication service for LDAP, communication service for Kerberos, communication service for SMTP, communication service for FTP, and communication service for DNS.

6.2. Security Assurance Requirements

The requirements for the TOE security assurance are described in Table 22. The evaluation assurance level of the TOE is EAL2. The added security assurance component is ALC_FLR.2.

Assurance Class	Assurance Component	t
	ADV_ARC.1	Security architecture description
ADV:	ADV_FSP.2	Security-enforcing functional
Development	ADV_F3P.2	specification
	ADV_TDS.1	Basic design
AGD:	AGD_OPE.1	Operational user guidance
Guidance documents	AGD_PRE.1	Preparative procedures
	ALC_CMC.2	Use of a CM system
ALC:	ALC_CMS.2	Parts of the TOE CM coverage
Life-cycle support	ALC_DEL.1	Delivery procedures
support	ALC_FLR.2	Flaw reporting procedures
	ASE_CCL.1	Conformance claims
	ASE_ECD.1	Extended components definition
ASE:	ASE_INT.1	ST introduction
Security Target	ASE_OBJ.2	Security objectives
evaluation	ASE_REQ.2	Derived security requirements
	ASE_SPD.1	Security problem definition
	ASE_TSS.1	TOE summary specification
ATE:	ATE_COV.1	Evidence of coverage
Tests	ATE_FUN.1	Functional testing
16363	ATE_IND.2	Independent testing - sample
AVA: Vulnerability assessment	AVA_VAN.2	Vulnerability analysis

Table 22: Security Assurance Requirements

6.3. Security Requirement Rationale

6.3.1. Security Functional Requirements Rationale

Table 23 lists security functional requirements and the corresponding security objectives. As shown in Table 23, each security functional requirement corresponds to at least one security objective of the TOE.

Table 24 shows the rationale demonstrating that each security objective is assured by TOE security functional requirements.

Table 23: Security	y Functional Rec	uirements	and the	Corresp	onding	Security	/ Obj	ectives

Security Objectives Security Functional Requirements	0.AUDITS	O.CIPHER	0.COMM_SEC	O.FAX_SEC	O.MANAGE	O.RESTRICT	0.USER	0.VERIFY
FAU_GEN.1	~							
FAU_SAR.1	\checkmark							
FAU_SAR.2	\checkmark							
FAU_STG.1	\checkmark							
FAU_STG.4	\checkmark							
FCS_CKM.1		✓						
FCS_COP.1		✓						
FDP_ACC.1							\checkmark	
FDP_ACF.1							✓	
FDP_IFC.1				~				
FDP_IFF.1				~				
FIA_AFL.1					~	\checkmark	\checkmark	
FIA_ATD.1							\checkmark	
FIA_SOS.1						\checkmark	\checkmark	
FIA_UAU.1					~	\checkmark	\checkmark	
FIA_UAU.7					\checkmark	✓	✓	
FIA_UID.1					✓	✓	✓	
FIA_USB.1							✓	
FMT_MOF.1					~			
FMT_MSA.1							✓	
FMT_MSA.3							✓	
FMT_MTD.1					\checkmark		\checkmark	
FMT_SMF.1					\checkmark			

Security Objectives			SEC	()	Ш	E E		
Security Functional Requirements	0.AUDITS	O.CIPHER	O.COMM_SEC	O.FAX_SEC	O.MANAGE	O.RESTRICT	0.USER	O.VERIFY
FMT_SMR.1					\checkmark		~	
FPT_STM.1	~							
FPT_TST.1								✓
FTP_ITC.1			✓					

Table 24: Security Objectives to SFR Rationale

Security Objectives	Security Functional Requirements Rationale
	O. AUDITS is the objective that provides the function to record
	auditable events and its log data.
	By satisfying the following security requirements, O.AUDITS can be realized.
	By FAU_GEN.1, the security audit log data are generated for the
	auditable events: (However, audit is unnecessary for the following
	functional requirements for each reason described below.)
	- FAU_STG.4: The total number of security audit log data events is
	fixed. The data are stored and updated automatically.
	- FCS_CKM.1: When cryptographic key generation fails, a system error
	occurs at the time of booting of the MFD.
	- FSC_COP.1: An encryption failure is monitored as job status.
O.AUDITS	- FDP_IFF.1: The flow is fixed. No event is to be monitored.
	- FMT_MSA.3: No change is to be applied to default values and rules.
	By FAU_SAR.1, the authorized system administrator can read the
	security audit log data from an audit log file.
	By FAU_SAR.2, only the authorized system administrator can access
	the security audit log data.
	By FAU_STG.1, the security audit log data stored in an audit log file is
	protected from unauthorized deletion and alteration.
	By FAU_STG.4, when the security audit log data is full, the oldest
	stored audit record is overwritten and a new audit event is stored into
	the audit log file.
	By FPT_STM.1, the auditable events are recorded with time stamp in
	the audit log, using highly reliable clock of the TOE.
O.CIPHER	O. CIPHER is the objective that encrypts the used document data and

Security Objectives	Security Functional Requirements Rationale
	the security audit log data in the SD memory so that they cannot be
	analyzed even if retrieved without authorization.
	By satisfying the following security requirements, O.CIPHER can be
	realized.
	By FCS_CKM.1, the cryptographic key is generated in accordance with
	the specified cryptographic key size (256 bits).
	By FCS_COP.1, the document data and security audit log data to be
	stored into the SD memory are encrypted and then decrypted when
	the data are read, in accordance with the determined cryptographic
	algorithm and cryptographic key size.
	O.COMM_SEC is the objective that protects the document data,
	security audit log data, and TOE setting data on the internal network
	from interception and alteration.
	By satisfying the following security requirements, O.COMM_SEC can
O.COMM_SEC	be realized:
0.comm_sec	By FTP_ITC.1, a highly reliable communication channel is provided
	through communication data encryption protocol so that the
	document data, security audit log data, and TOE setting data on the
	internal network between the TOE and the IT product can be
	protected from threats.
	O.FAX_SEC is the objective that prevents the unauthorized access to
	the internal network via public telephone line.
	By satisfying the following security requirements, O.FAX_SEC can be
O.FAX_SEC	realized:
	By FDP_IFC.1 and FDP_IFF.1, the internal network to which the TOE is
	connected is prevented from being accessed via public telephone line
	from the communication path of TOE fax modem.
	O. MANAGE is the objective that allows only an authenticated system
	administrator to access the system administrator mode for security
	function setting and inhibits a general user from accessing the TOE
	setting data. By satisfying the following security requirements,
O.MANAGE	O.MANAGE can be realized:
	In order to prevent attackers from using privileges given to system
	administrators and accessing protected assets, the power needs to be
	cycled in cases when the number of the key operator authentication
	failures by By FIA_AFL.1 (1), because the power needs to be cycled
	when the number of key operator authentication failures reaches the
	defined number of times.
	By FIA_AFL.1 (2), successive attacks are prevented because the power
	needs to be cycled when the number of SA authentication failures (at

Security Objectives	Security Functional Requirements Rationale
	local authentication) reaches the defined number of times.
	By FIA_UAU.1 and FIA_UID.1, user authentication is performed to
	identify an authorized system administrator or general user.
	By FIA_UAU.7, unauthorized disclosure of the authentication
	information (password) is prevented because the authentication
	feedback is protected.
	By FMT_MOF.1, the person who enables/disables TOE security
	functions and makes functional settings is limited to system administrator.
	By FMT_MTD.1, the person who can make settings of TOE security
	functions is limited to system administrator. Thus, only system
	administrators can query, modify, and create TSF data.
	By FMT_SMF.1, TOE security management functions are provided for
	system administrator.
	By FMT_SMR.1 (1), the role related to the security is limited to system
	administrator by maintaining the role of system administrator as a
	user who has special authority.
	O.RESTRICT is the objective that offers the function to inhibit an
	unauthorized person from using the TOE.
	By satisfying the following security requirements, O.RESTRICT can be
	realized:
	In order to prevent attackers from using privileges given to system
	administrators and accessing protected assets, the power needs to be
	cycled in cases when the number of the key operator authentication
	failures by By FIA_AFL.1 (1), because the power needs to be cycled
	when the number of key operator authentication failures reaches the
O DECEDICE	defined number of times.
O.RESTRICT	By FIA_AFL.1 (2), successive attacks are prevented because the power
	needs to be cycled when the number of SA authentication failures (at
	local authentication) reaches the defined number of times.
	By FIA_UIA.1 and FIA_UID.1, user authentication is performed to
	identify an authorized general user and system administrator.
	By FIA_UAU.7, unauthorized disclosure of the authentication
	information (password) is prevented because the authentication
	feedback is protected.
	By FIA_SOS1, the minimum length of password for SA and general
	user is limited.
	O.USER is the objective that identifies the TOE user and allows only
O.USER	the authorized user to retrieve, and delete the document data and to
	change password.

Security Objectives	Security Functional Requirements Rationale
	By satisfying the following security requirements, O.USER can be
	realized:
	By FDP_ACC.1 and FDP_ACF.1, user authentication is performed. Only
	authorized user is allowed to operate the objects.
	In order to prevent attackers from using privileges given to system
	administrators and accessing protected assets, the power needs to be
	cycled in cases when the number of the key operator authentication
	failures by By FIA_AFL.1 (1), because the power needs to be cycled
	when the number of key operator authentication failures reaches the
	defined number of times.
	By FIA_AFL.1 (2), successive attacks are prevented because the power
	needs to be cycled when the number of SA authentication failures (at
	local authentication) reaches the defined number of times.
	By FIA_ATD.1 and FIA_USB.1, each role of key operator, SA, and
	general user is maintained and only the authorized users are
	associated with the subjects.
	By FIA_SOS1, the minimum length of password for user is limited.
	By FIA_UAU.1 and FIA_UID.1, user authentication is performed to
	identify an authorized general user and system administrator.
	By FIA_UAU.7, unauthorized disclosure of the authentication
	information (password) is prevented because the authentication
	feedback is protected.
	By FMT_MSA.1, the query, modify, deletion, and creation of security
	attributes are managed.
	By FMT_MSA.3, the suitable default values are managed.
	By FMT_MTD.1, the setting of password for key operator is limited to
	key operator, that for SA is limited to key operator and SA, and that for
	general user is limited to system administrator and the general user
	(when it is his/her own).
	By FMT_SMF.1, TOE security management functions are provided for
	authorized users.
	By FMT_SMR.1, the role of general user and system administrator is
	maintained and associated with the general user and system
	administrator.
	O. VERIFY is the objective that provides the function to verify the
	integrity of TSF executable code.
O. VERIFY	By satisfying the following security requirements, O. VERIFY can be
	realized.
	By FPT_TST.1 the TOE can execute the self test function to verify the
	integrity of TSF executable code and TSF data upon initiation.

6.3.2. Dependencies of Security Functional Requirements

Table 25 describes the functional requirements that security functional requirements depend on and those that do not and the reason why it is not problematic even if dependencies are not satisfied.

Functional Requirement	Depe	ndencies of Functional Requirements
Requirement and its name	Requirement that is dependent on	Requirement that is not dependent on and its rationale
FAU_GEN.1 Audit data generation	FPT_STM.1	-
FAU_SAR.1 Audit review	FAU_GEN.1	-
FAU_SAR.2 Restricted audit review	FAU_SAR.1	-
FAU_STG.1 Protected audit trail storage	FAU_GEN.1	-
FAU_STG.4 Prevention of audit data loss	FAU_STG.1	-
FCS_CKM.1 Cryptographic key generation (The stored data in the Flash memory)	FCS_COP.1	FCS_CKM.4: As specified in the Organizational Security Policies, a cryptographic key does not need to be destructed.
FCS_COP.1 Cryptographic operation (The stored data in the Flash memory)	FCS_CKM.1	FCS_CKM.4: As specified in the Organizational Security Policies, a cryptographic key does not need to be destructed.
FDP_ACC.1 Subset access control	FDP_ACF.1	-
FDP_ACF.1 Security attribute based access control	FDP_ACC.1 FMT_MSA.3	-
FDP_IFC.1 Subset information flow	FDP_IFF.1	-

Table 25: Dependencies of Functional Security Requirements

Functional Requirement	Depe	ndencies of Functional Requirements
Requirement and its name	Requirement that is dependent on	Requirement that is not dependent on and its rationale
control (Fax information flow)		
FDP_IFF.1 Simple security attributes (Fax information flow)	FDP_IFC.1	FMT_MSA.3: A static attribute initialization is not required because Fax Information Flow has no security attribute.
FIA_AFL.1 Authentication failure handling	FIA_UAU.1	-
FIA_ATD.1 User attribute definition		None
FIA_SOS.1 Verification of secrets		None
FIA_UAU.1 Timing of authentication	FIA_UID.1	
FIA_UAU.7 Protected authentication feedback	FIA_UID.1	
FIA_UID.1 Timing of identification		None
FIA_USB.1 User-subject binding	FIA_ATD.1	-
FMT_MOF.1 Management of security functions behavior	FMT_SMF.1 FMT_SMR.1	-
FMT_MSA.1 Management of security attributes	FDP_ACC.1 FMT_SMF.1 FMT_SMR.1	-
FMT_MSA.3 Static attribute initialization	FMT_MSA.1 FMT_SMR.1	-
FMT_MTD.1 Management of TSF data	FMT_SMF.1 FMT_SMR.1	-
FMT_SMF.1 Specification of management functions		None

Functional Requirement	Depe	endencies of Functional Requirements
Requirement and its name	Requirement that is dependent on	Requirement that is not dependent on and its rationale
FMT_SMR.1 Security roles	FIA_UID.1	
FPT_STM.1 Reliable time stamp		None
FPT_TST.1 TSF testing		None
FTP_ITC.1 Inter-TSF Trusted Channel		None

6.3.3. Security Assurance Requirements Rationale

This TOE is for a MFD, a commercial product. The following threats are assumed to be caused by a low-level attacker: attack or interception/alteration of data on internal network via a MFD external interface from control panel, Web browser of system administrator's client; and reading-out of information by removing the SD memory and connecting it to a commercial tool. To counter these threats, this TOE is required to provide the security functions which assure security.

ALC_FLR.2 ensures that instructions and procedures for the reporting and remediation of identified security flaws are in place, and their inclusion is expected by the consumers of this TOE.

7. TOE SUMMARY SPECIFICATION

This chapter describes the summary specifications of the security functions provided by this TOE.

7.1. Security Functions

Table 26 shows security functional requirements and the corresponding TOE security functions. The security functions described in this section satisfy the TOE security functional requirements that are specified in section 6.1 of this ST.

Table 26: Security Functional Requirements and the Corresponding TOE Security Functions

Security Functions Security Functional Requirements	TSF_CIPHER	TSF_USER_AUTH	TSF_FMT	TSF_CE_LIMIT	TSF_FAU	TSF_NET_PROT	TSF_FAX_FLOW	TSF_SELF_TEST
FAU_GEN.1					✓			
FAU_SAR.1					✓			
FAU_SAR.2					✓			
FAU_STG.1					✓			
FAU_STG.4					✓			
FCS_CKM.1	✓							
FCS_COP.1	✓							
FDP_ACC.1		\checkmark						
FDP_ACF.1		\checkmark						
FDP_IFC.1							~	
FDP_IFF.1							~	
FIA_AFL.1 (1)		\checkmark						
FIA_AFL.1 (2)		\checkmark						
FIA_ATD.1		\checkmark						
FIA_SOS.1		\checkmark						
FIA_UAU.1		\checkmark						
FIA_UAU.7		\checkmark						
FIA_UID.1		\checkmark						
FIA_USB.1		\checkmark						
FMT_MOF.1			~	~				
FMT_MSA.1		\checkmark	~					
FMT_MSA.3			~					
FMT_MTD.1		\checkmark	~	~				
FMT_SMF.1		\checkmark	\checkmark	✓				

Security Functions Security Functional Requirements	TSF_CIPHER	TSF_USER_AUTH	TSF_FMT	TSF_CE_LIMIT	TSF_FAU	TSF_NET_PROT	TSF_FAX_FLOW	TSF_SELF_TEST
FMT_SMR.1		<	✓	✓				
FPT_STM.1					✓			
FPT_TST.1								✓
FTP_TRP.1						\checkmark		

The summary of each TOE security function and the corresponding security functional requirements are described below.

7.1.1. Flash Memory Data Encryption (TSF_CIPHER)

The document data and security audit log data are encrypted before stored into the SD memory when operating any function of copy, print, Network Scan, fax, or configuring various security function settings.

(1) FCS_CKM.1 Cryptographic key generation

The TOE generates a 256-bit encryption key with SHA-2 algorithm based on FIPS PUB 180-2.

(2) FCS_COP.1 Cryptographic operation

Before storing the document data and security audit log data into the SD memory, the TOE encrypts the data using the 256-bit cryptographic key and the AES algorithm based on FIPS PUBS 197. When reading out the stored data, the TOE decrypts the data also using the 256-bit cryptographic key and the AES algorithm.

7.1.2. User Authentication (TSF_USER_AUTH)

Access to the TOE functions is restricted to the authorized user.

A user needs to enter his/her ID and password from Web browser of the user client, or MFD control panel. After a user enters his/her ID and password, an MFD identifies and authenticates the user based on user information stored in the MFD or an external server.

There are the following two types of authentication depending on how user information is registered.

a) Local Authentication

In local authentication, authentication is managed by using the user information registered in the TOE.

b) Remote Authentication

Authentication is performed by remote authentication server. User information is not registered in the TOE. In remote authentication, authentication is performed by using the user information managed by remote authentication server (LDAP server or Kerberos server).

Only the authenticated user can use the following functions:

- a) Functions controlled by the MFD control panel
 Copy, fax (send), network scan, Faxbox operation, and print (This print function requires the Store Print preset from printer driver. A user must be authenticated from the control panel for print job.)
- b) Functions controlled by Embedded Web Server
 Display of device condition, display of job status and its log.

In addition, access to and setting change of the TOE security functions are restricted to the authorized system administrator. A system administrator needs to enter his/her ID and password from MFD control panel or system administrator client.

(1) FIA_AFL.1 (1), FIA_AFL.1 (2) Authentication failure handling The function of the authentication failures is provided for the System Administrator authentication which is performed before accessing the TOE. After the number of unsuccessful authentication attempts with a system administrator ID reaches 5 time upon local authentication, the system administrator with the said ID will not be authenticated until the TOE is powered off/on.

(2) FIA_ATD.1 User attribute definition

The function of the TOE to define and retain the roles of System Administrator and general user.

- (3) FIA_SOS.1 Verification of secrets When setting a password of System Administrator and general user, the TOE rejects settings if the password is less than the minimum number of characters.
- (4) FIA_UAU.1 Timing of authentication

FIA_UID.1 Timing of identification

The TOE requests a user to enter his/her ID and password before permitting him/her to operate the MFD function via Web browser of a user client, or the control panel. The entered user ID and password are verified against the data registered in the TOE setting data. This identification (FIA_UID.1) and the authentication (FIA_UAU.1) are simultaneously performed, and the operation is allowed only when both of the identification and authentication succeed.

When receiving fax data by the public telephone line, the TOE receives the fax data without user identification and authentication.

When a print job is received from a user client, the TOE identifies a registered user ID and stores the job without authenticating the user.

(5) FIA_UAU.7 Protected authentication feedback

The TOE offers the function to display the same number of asterisks (`*`) as the entered-password characters on the control panel, or Web browser, in order to hide the password at the time of user authentication.

(6) FIA_USB.1 User-subject binding

With the authenticated ID, TOE associates the roles of System Administrator, and general user with the subjects.

(7) FMT_MSA.1 Management of security attributes

With the user authentication function, the TOE permits the authenticated user to handle the security attributes as shown in Table 27.

Security Attributes	Operations	Roles
Key operator identifier	query	System Administrator
SA identifier (with local	query, delete, create	System Administrator
authentication only)		
General user identifier (with	query, delete, create	System Administrator
local authentication only)		
Store Print owner identifier	query, delete, create	System Administrator
		General user

Table 27: Management of security attributes

(8) FMT_MTD.1 Management of TSF data

FMT_SMF.1 Specification of management functions

The TOE provides the user interface for setting password only to the authenticated authorized user.

The setting of password for key operator is limited to key operator, that for SA (with local authentication only) is limited to key operator and SA, and that for general user (with local authentication only) is limited to system administrator and the general user (when it is his/her own).

(9) FMT_SMR.1 Security role

The TOE maintains the roles of system administrator and general user and associates these roles to the authorized users.

(10) FDP_ACC.1 Subset access control

FDP_ACF.1 Security attribute based access control

With the user authentication function, the TOE permits the authenticated user to operate Faxbox and Store Print as shown in Table 28.

	Faxbox	Store Print
Creation of box	-	-
Deletion of box	-	-
Print of document	Available for	Available for general
data	System	user, System
	Administrator	Administrator
Deletion of	-	Available for general
document data		user, System
		Administrator

|--|

User authentication is performed before accessing Faxbox or Store Print.

a) Store Print Function

A user sends a print request from the printer driver in which the Store Print is preset, the print data are decomposed into bitmap data, classified according to the user ID, and temporarily stored in the SD memory.

To refer to the stored print data, a user needs to enter his/her ID and password from the control panel . When the user is authenticated, the data on the waiting list corresponding to the user ID are displayed. The user can request printing or deletion of the data on the list.

b) Faxbox Function

The scanned data and received fax data can be stored into Faxbox from Fax Board which are not shown in Figure 3.

To store the received fax data into Faxbox, user authentication is not required. Among the received fax data transmitted over public telephone line.

To print or delete the stored data in the Faxbox user authentication is required; the MFD compares the user ID and password preset in the MFD against those entered by a System Administrator from the control panel.

•Faxbox Operation by a General User

As for a general user, it is not permitted to operate the Faxbox.

•Faxbox Operation by a System Administrator

As for a system administrator, printing of the document data stored in the Faxbox is allowed. There is no function for deleting the document data stored in the Faxbox. Store Print Operation by a General User / System Administrator
 When the general user identifier / SA identifier matches the owner identifier of Store Print area, print and deletion of the document data inside are allowed.
 When the document data are deleted, the corresponding Store Print area is also deleted.

7.1.3. System Administrator's Security Management (TSF_FMT)

To grant a privilege to a specific user, this function allows only the authorized system administrator to access the system administrator mode which enables him/her to refer to and configure the settings of the following TOE security functions from the control panel or system administrator client.

(1) FMT_MOF.1 Management of security functions behavior FMT_MTD.1 Management of TSF data

FMT_SMF.1 Specification of management functions

The TOE provides a user interface which allows only the authenticated system administrator to refer to / change the TOE setting data related to the following TOE security functions and to make setting whether to enable/disable each function.

With these functions, the required security management functions are provided.

The settings of the following TOE security functions can be referred to and changed from the control panel.

- Refer to the setting of TLS communication of Internal Network Data Protection, enable/disable it, and configure the details;
- Refer to and set date and time;

With Embedded Web Server, the settings of the following TOE security functions can be referred to and changed from a system administrator client via Web browser.

- Setting of the key operator password (only a key operator is privileged);
- Refer to the setting of ID of SA and general user and change the ID and password (with local authentication only);
- Refer to the setting of access denial due to authentication failures of system administrator, enable/disable it, and set the allowable number of the failures before access denial;
- Refer to and set date and time;
- Refer to and set Self Test;
- Refer to and set the minimum password length (with local authentication only);
- Refer to the setting of Security Audit Log and enable/disable it,
 (When Security Audit Log data are enabled, security audit log data can be downloaded in the form of tab-delimited text to a system administrator client.);
- Refer to the setting of TLS communication of Internal Network Data Protection,

enable/disable it, and configure the details;

- Refer to the setting of IPSec communication of Internal Network Data Protection, enable/disable it, and configure the details;
- Refer to the setting of S/MIME communication of Internal Network Data Protection, enable/disable it, and configure the details;
- Download/upload and create an X.509 certificate;
- Refer to the setting of User Authentication and select disable/Local Authentication/Remote Authentication, and configure the details;
- Refer to and set general user permission;
- Refer to and set Customer Engineer Operation Restriction;
- (2) FMT_MSA.1 Management of security attributes The TOE restricts the handling of the general user identifier only to a system administrator.
- (3) FMT_MSA.3 Static attribute initialization

Regarding Store Print, the TOE sets the user identifier created as owner identifier and the available user identifier, and set them as default values of security attributes. Regarding Faxbox, the TOE sets the System Administrator default values of security attributes.

(4) FMT_SMR.1 Security roles

The system administrator's role is maintained and the role is associated with a system administrator.

7.1.4. Customer Engineer Operation Restriction (TSF_CE_LIMIT)

A system administrator can restrict CE's operation in the system administrator mode to inhibit CE from referring to / changing the settings related to System Administrator's Security Management (TSF_FMT). This function can prevent setting change by an attacker who is impersonating CE.

(1) FMT_MOF.1 Management of security functions behavior

FMT_MTD.1 Management of TSF data

FMT_SMF.1 Specification of management functions

The TOE provides a user interface which allows only the authenticated system administrator to refer to / change (enable/disable) the TOE settings related to Customer Engineer Operation Restriction from the Embedded Web Server.

With these functions, the required security management functions are provided.

(2) FMT_SMR.1 Security roles

The system administrator's role is maintained and the role is associated with a system administrator.

7.1.5. Security Audit Log (TSF_FAU)

According to Security Audit Log setting which is configured by a system administrator using the system administrator mode, the important events of the TOE such as device failure, configuration change, and user operation are traced and recorded based on when and who operated what function. All the TOE users are the targets of this audit log.

(1) FAU_GEN.1 Audit data generation

It is assured that the defined auditable event is recorded in the audit log. Table 29 shows the details of the audit log data.

Table 29: Details of Security Audit Log Data

The auditable events are recorded with the following fixed size entries:

- Log ID: consecutive numbers as an audit log identifier (1 60000)
- Date: date data (yyyy/mm/dd, mm/dd/yyyy, or dd/mm/yyyy)
- Time: time data (hh:mm:ss)
- Logged Events: event name (arbitrary characters of up to 32 digits)
- User Name: user name (arbitrary characters of up to 32 digits)
- Description: description on events
- (arbitrary characters of up to 32 digits, see below for details)
- Status: status or result of event processing (arbitrary characters of up to 32 digits, see below for details)
- Optionally Logged Items: additional information recorded to audit log (except common record items)

Logged Events	Description	Status
Change in Device Status		
	Started normally (cold boot)	
Suctor Statuc	Started normally (warm boot)	-
System Status	Shutdown requested	
	User operation (Local)	Start/End
	Self Test	Successful/Failed
User Authentication		
	Login	Successful, Failed (Invalid
	Logout	UserID), Failed (Invalid
Login/Logout		Password), Failed
Login/Logout	Locked System Administrator	-
	Authentication	(Number of
	Detected continuous Authentication	authentication failures
	Fail	recorded)
Change in Audit Policy		
Audit Policy	Audit Log	Enable/Disable
Job Status		

Logged Events	Description	Status
	Print	Completed, Completed
	Сору	with Warnings, Canceled
Job Status	Scan	by User, Canceled by
	Fax	Shutdown, Aborted,
	Print Reports	Unknown
Change in Device Set	tings	
	Adjust Time	Successful/Failed
Device Settings	Switch Authentication Mode	Successful
	Change Security Setting	(Setting items recorded)
Access to Data Store	d in Device	
	Import Certificate	
	Delete Certificate	
Device Data	Add Address Entry	Successful/Failed
Device Data	Delete Address Entry	Successiain allea
	Edit Address Entry	
	Export Audit Log	
Communication Result		
Communication	Trusted Communication	Failed
		(Protocol and
communication		communication
		destination stored)

(2) FAU_SAR.1 Audit review

It is assured that all the information recorded in the audit log can be retrieved. Security audit log data can be downloaded in the form of tab-delimited text by pressing the button "store as a text file." To download security audit log data, TLS communication needs to be enabled before using Web browser.

(3) FAU_SAR.2 Restricted audit review

The person who retrieves the security audit log data is limited to the authenticated system administrator. A system administrator can access the security audit log data only via Web browser and the access from the control panel is inhibited. Therefore, a system administrator needs to log in from Web browser to access the security audit log data.

(4) FAU_STG.1 Protected audit trail storage

There is no function to delete the security audit log data, and the security audit log data are protected from untrusted alteration and modification.

(5) FAU_STG.4 Prevention of audit data loss

When security audit log data are full, the oldest stored audit record is overwritten with the new data so that the new data is not lost but surely recorded.

Auditable events are stored with time stamps into NVRAM. When the number of stored events reaches 50, the 50 logs on NVRAM is stored into one file ("audit log file") within the SD memory. Up to 15,000 events can be stored. When the number of recorded events exceeds 15,000, the oldest audit log file is overwritten and a new audit event is stored.

(6) FPT_STM.1 Reliable time stamps

The time stamp of TOE's clock function is issued when the defined auditable event is recorded in the audit log file.

By TSF_FMT, only a system administrator is enabled to change the clock setting.

7.1.6. Internal Network Data Protection (TSF_NET_PROT)

Internal Network Data Protection is provided by the following four protocols which are configured by a system administrator using the system administrator mode:

(1) FTP_ITC.1 Inter-TSF Trusted Channel

The document data, security audit log data, and TOE setting data are protected by the encryption communication protocol that ensures secure data communication between the TOE and the IT products. This trusted channel is logically distinct from other communication channel and provides assured identification of its endpoints and protection of the communication data from modification or disclosure.

The followings are the encryption algorithms for network communication provided by the TOE.

Protocol	Target Products.	Encryption Algorithms
TLS	Client PC	AES/128 bits
	(Web Browser, Printer Driver)	AES/256 bits
	LDAP Server	
IPSec	Client PC	AES/128 bits
	(Web Browser, Printer Driver)	Triple-DES/168 bits
	LDAP Server	
	Kerberos Server	
	SMTP Server	
	FTP Server	
	DNS Server	
S/MIME	SMTP Server	Triple-DES/168 bits
		AES/128 bits
		AES/192 bits AES/256 bits

a) TLS

According to the TLS communication which is configured by a system administrator using the system administrator mode, TLS ensuring secure data transmission is supported. This protects the security of document data, security audit log data, and TOE setting data on the internal network.

By supporting TLS, the TOE can act as TLS server or TLS client. Moreover, TLS can protect data transmission between the TOE and the remote from interception and alteration. Protection from interception is realized by encrypting transmission data with the following cryptographic keys. A cryptographic key is generated at the time of starting a session and lost at the time of ending the session or powering off the MFD main unit.

Cryptographic key generated as TLSv1.0/TLSv1.1/TLSv1.2 upon every session Specifically, one of the cryptographic suites below is adopted:

Cryptographic Suites of TLS	Cryptographic Method and	Hash
	Size of Secret Key	Method
TLS_RSA_WITH_AES_128_CBC_SHA	AES / 128 bits	SHA-1
TLS_RSA_WITH_AES_256_CBC_SHA	AES / 256 bits	SHA-1
TLS_RSA_WITH_AES_128_CBC_SHA256	AES / 128 bits	SHA256
TLS_RSA_WITH_AES_256_CBC_SHA256	AES / 256 bits	SHA256

Protection from the alteration is realized by HMAC (Hashed Message Authentication Code - IETF RFC 2104) of TLS.

When TLS communication is enabled on the Web client, requests from the client must be received via HTTPS. The TLS communication needs to be enabled before IPSec or S/MIME is enabled or before security audit log data are downloaded by a system administrator.

b) IPSec

According to the IPSec communication which is configured by a system administrator using the system administrator mode, IPSec ensuring secure data transmission is supported. This protects the security of document data, security audit log data, and TOE setting data on the internal network.

IPSec establishes the security association to determine the parameters (*e.g.* private key and cryptographic algorithm) to be used in the IPSec communication between the TOE and the remote. After the association is established, all transmission data among the specified IP addresses are encrypted by the transport mode of IPSec until the TOE is powered off or reset. A cryptographic key is generated at the time of starting a session and lost at the time of ending the session or powering off the MFD main unit.

Cryptographic key generated as IPSec (ESP: Encapsulating Security Payload) at every session Specifically, one of the following combinations between secret-key cryptographic method and hash method is adopted:

Cryptographic Method and Size	Hash Method
of Secret Key	
AES / 128 bits	SHA-1、SHA256、SHA384、SHA512
3-Key Triple-DES / 168 bits	SHA-1、SHA256、SHA384、SHA512

c) S/MIME

According to the S/MIME communication which is configured by a system administrator using the system administrator mode, S/MIME ensuring secure mail communication is supported. This protects the security of document data on the internal and external networks.

By S/MIME encrypting mail function, the document data being transmitted to the outside by E-mail are protected from interception.

A cryptographic key is generated at the time of starting mail encryption and lost at the time of completion of the encryption or powering off the MFD main unit.

Secret-key cryptographic method generated as S/MIME for every mail

Cryptographic Method and Size	
of Secret Key	
3Key Triple-DES/168 bits	
AES / 128 bits	
AES / 192 bits	
AES / 256 bits	

7.1.7. Fax Flow Security (TSF_FAX_FLOW)

This function inhibits unauthorized access to the TOE via Fax board that is connected with a controller board by an exclusive USB interface, at any case. The data on public telephone line are not delivered to the internal network.

(1) FDP_IFC.1 Subset information flow control

FDP_IFF.1 Simple security attributes

The data on public telephone line are not delivered to the internal network.

7.1.8. Self Test (TSF_S_TEST)

The TOE can execute a self test function to verify the integrity of TSF executable code and TSF data.

(1) FPT_TST.1 TSF testing

TOE verifies the area of NVRAM and SEEPROM including TSF data upon initiation, and displays an error on the control panel if an error occurs.

However, an error is not detected for the data on audit logs and time and date as these are not included in the target. Also, when Self Test function is set to be executed upon initiation, TOE calculates the checksum of Controller ROM to confirm if it matches the specified value, and displays an error on the control panel if an error occurs.

8. ACRONYMS AND TERMINOLOGY

8.1. Acronyms

The following acronyms are used in this ST:

Acronym	Definition
ADF	Auto Document Feeder
СС	Common Criteria
CE	Customer Engineer / Customer Service Engineer
DRAM	Dynamic Random Access Memory
EAL	Evaluation Assurance Level
SD	Secure Digital memory
FIPS PUB	Federal Information Processing Standard publication
IIT	Image Input Terminal
IOT	Image Output Terminal
IT	Information Technology
IP	Internet Protocol
MFD	Multi-Function Device
NVRAM	Non Volatile Random Access Memory
PDL	Page Description Language
PP	Protection Profile
SAR	Security Assurance Requirement
SEEPROM	Serial Electronically Erasable and Programmable Read Only Memory
SFP	Security Function Policy
SFR	Security Functional Requirement
SMTP	Simple Mail Transfer Protocol
SOF	Strength of Function
ST	Security Target
TOE	Target of Evaluation
TSF	TOE Security Function

8.2. Terminology

The following terms are used in this ST:

User	Any entity outside the TOE who interacts with the TOE: <i>i.e.</i> general user,
	system administrator.
System	A user authorized by key operator to manage MFD maintenance and
Administrator	configure TOE security functions.
Privilege (SA)	
-	An authorized user who manages MFD maintenance and configures
Administrator	TOE security functions. This term covers both key operator and SA.
Customer Engineer	Customer service engineer, an engineer who maintains and repairs
(CE)	MFD.
Attacker	A malicious user of TOE
Control Panel	A panel of MFD on which buttons, lamps, and a touch screen panel are
Control Punel	mounted to operate the MFD
General User Client	A client for general user.
System	A client for system administrator. An administrator can refer to and
Administrator Client	rewrite TOE setting data of MFD via Web browser.
	Embedded Web Server is a service on a Web server in the TOE to
Embedded Web	confirm the status of the TOE, change settings, job deletion of the TOE
	via the Web browser of the user client.
Server	Embedded Web Server can be used with the Windows standard Web
	browser.
	An operation mode that enables a system administrator to refer to and
Contain	rewrite TOE setting for device operation and that for security functions
System	according to the operational environment. This mode is distinguished
Administrator Mode	from the operation mode that enables a general user to use the MFD
	functions.
	Software to convert the data on a general user client into print data
Printer driver	written in page description language (PDL), a readable format for MFD.
	Used on the user client.
	The data written in PDL, a readable format for MFD, which are to be
Print Data	converted into bitmap data by the TOE decompose function.
	The data that are transmitted by command and response interactions.
Control Data	This is one the type of the data transmitted between MFD hardware
	units.
	The decomposed data of the data read by the copy function and the
Bitmap Data	print data transmitted from a user client to MFD by the print function.
	Bitmap data are stored into the SD memory after being compressed in

Term	Definition
	the unique process.
Decompose Function	A function to analyze and convert the print data written in PDL into
	bitmap data.
Decompose	To analyze and convert the data written in PDL into bitmap data by the
Decompose	decompose function.
Original	Texts, images and photos to be read from IIT in the copy function.
	Document data means all the data, including images, transmitted
	across the MFD when any of copy, print, network scan or fax functions is
	used by a general user. The document data includes:
	- Bitmap data read from IIT and printed out from IOT (copy function),
Document Data	- Print data sent by general user client and its decomposed bitmap data
	(print function),
	- Bitmap data read from IIT and sent to the fax destination and the
	bitmap data faxed from the sender's machine and printed out from the
	recipient's IOT (fax function).
Used Document	The remaining data in the MFD SD memory even after deletion. The
Data	document data are first stored into the SD memory, used, and then only
	their files are deleted.
Security Audit Log	The chronologically recorded data of important events of the TOE. The
Data	events such as device failure, configuration change, and user operation
	are recorded based on when and who caused what event and its result.
Internally Stored	The data which are stored in a general user client or in the general
Data	client and server, but do not include data regarding TOE functions.
General Data	The data on the internal network. The general data do not include data
	regarding TOE functions.
	The data which are created by the TOE or for the TOE and may affect
	the TOE security functions. Included in the TSF data, specifically they
	include the information regarding the functions of System
TOE Setting Data	Administrator's Security Management, Customer Engineer Operation
J T T T	Restriction, ID and password of users, access denial due to
	authentication failure of system administrator, Internal Network Data
	Protection, Security Audit Log, User Authentication, User permission,
	Report Print, Auto Clear, Data/Time, and Self Test.
General Client and	Client and server which do not directly engage in TOE operations
Server	
	The 256-bit data which is automatically generated. Before the data are
Cryptographic Key	stored into the SD memory, they are encrypted with the cryptographic
	key.
Network	A general term to indicate both external and internal networks.
External Network	The network which cannot be managed by the organization that

Term	Definition	
	manages the TOE. This does not include the internal network.	
	Channels between MFD and highly reliable remote server / client PC.	
Internal Network	The channels are located in the network of the organization, the owner	
Internal Network	of the TOE, and are protected from the security risks coming from the	
	external network.	
	A function to limit the accessible TOE functions by identifying the user	
Llear Authentiertion	before he/she uses each TOE function.	
User Authentication	There are two modes, Local Authentication and Remote Authentication,	
	and either mode is used for operation.	
Local Authentication	A mode to manage user authentication of the TOE using the user	
	information registered in the MFD.	
Remote	A mode to manage user authentication of the TOE using the user	
Authentication	information registered in the remote authentication server.	
Eavboy	A location to store the fax document in the TOE.	
Faxbox	It enables to print the document stored in Faxbox.	

9. **REFERENCES**

The following documentation was used to prepare this ST.

Short Name	Document Title
	Part 1: Introduction and general model (September 2012 Version 3.1 Revision 4)
	Common Criteria for Information Technology Security Evaluation - Version 3.1
[CC Part 1]	Part 1: Introduction and general model, dated September 2012,
	ССМВ-2012-09-001
	(Japanese version 1.0, dated November 2012,
	translated by Information-Technology Promotion Agency, Japan)
	Part 2: Security functional components (September 2012 Version 3.1 Revision 4)
	Common Criteria for Information Technology Security Evaluation - Version 3.1
[CC Part 2]	Part 2: Security functional components, dated September 2012,
[CC Part 2]	ССМВ-2012-09-002
	(Japanese version 1.0, dated November 2012,
	translated by Information-Technology Promotion Agency, Japan)
	Part 3: Security assurance components (September 2012 Version 3.1 Revision 4)
	Common Criteria for Information Technology Security Evaluation - Version 3.1
[CC Dart 2]	Part 3: Security assurance components, dated September 2012,
[CC Part 3]	ССМВ-2012-09-003
	(Japanese version1.0, dated November 2012,
	translated by Information-Technology Promotion Agency, Japan)
	Common Methodology for Information Technology Security Evaluation - Version
	3.1
[CEM]	Evaluation Methodology, dated September 2012, CCMB-2012-09-004
	(Japanese version 1.0, dated November,
	translated by Information-Technology Promotion Agency, Japan)